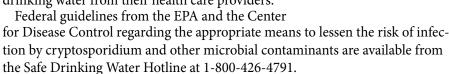
### According to the EPA

Drinking water, including bottled water, may reasonably be expected to contain at least small amounts of some contaminants. The presence of contaminants does not necessarily indicate that water poses a health risk. More information about contaminants and potential health effects can be obtained by calling the Environmental Protection Agency's Safe Drinking Water Hotline 1-800-426-4791.

Some people may be more vulnerable to contaminants in drinking water than the general population. Immuno-compromised people such as people with cancer undergoing chemotherapy, people who have undergone organ transplants, people with HIV/AIDS or other immune system disorders, some senior citizens, and infants can be particularly at risk from infections. These people should seek advice about drinking water from their health care providers.



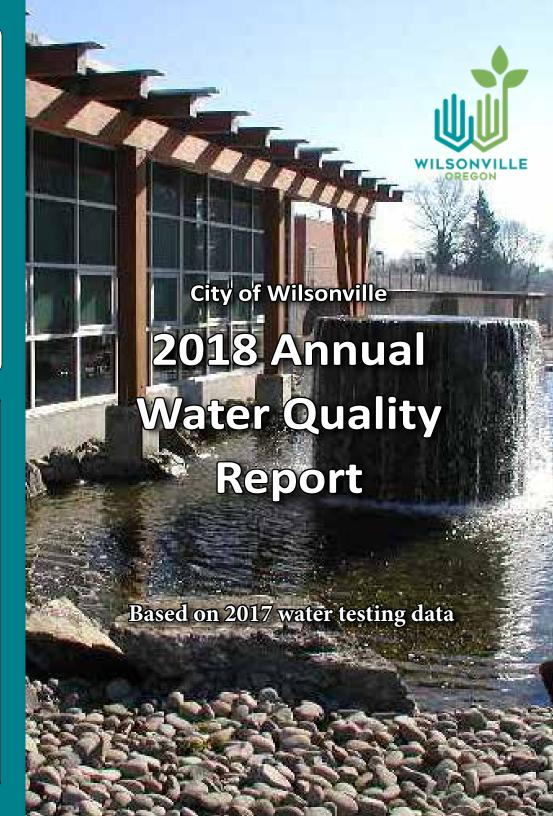
### **For More Information**

A source-water assessment is available online at www.ci.wilsonville.or.us/WaterQuality or at City Hall Monday - Friday, 8 am - 5 pm, at City Hall, 29799 SW Town Center Loop E in Wilsonville. If you have any questions about this report or would like a hard copy mailed to you, please contact Delora Kerber, Public Works Director, at 503-682-4092. City Council meetings occur on the 1st and 3rd Mondays of each month at 7 pm at City Hall and public comments are welcome



This annual report provides water-quality data to the public in compliance with the Federal Clean Water Act and OAR 333-061-0043 Consumer Confidence Reports. The reporting period includes all testing performed during the 2017 calendar year.

City of Wilsonville Customer Service 503-682-1011
EPA's Safe Drinking Water Hotline
State Drinking Water Program
City of Wilsonville www.ci.wilsonville.or.us/WaterQuality
EPA Water Website www.epa.gov/safewater/



### **About this Report and Data**

Pederal and State drinking water standards require monitoring and reporting of specific water-quality parameters. For each parameter, the U.S. Environmental Protection Agency (EPA) has established a maximum contaminant level (MCL) "below which there is no known or expected risk to health." Furthermore, the EPA requires that only State-certified laboratories using approved standard methods are permitted to be used when analyzing water samples for public water systems. The 2017 data shows Wilsonville's treated water-quality results at the Willamette River Water Treatment Plant as well as samples collected throughout the City's water distribution system.

Availability of 2014 Sampling Data for the Third Unregulated Contaminants Monitoring Rule (UCMR 3). UCMR 3 is required by the EPA for all public water systems and is used to collect data for contaminants that are suspected to be present in drinking water but do not have health-based standards set under the Safe Drinking Water Act (SDWA). The purpose of UCMR 3 is to help the EPA decide whether the contaminants should have a standard. In 2014 Wilsonville tested for 21 unregulated contaminants on a quarterly basis, of which only four were detected. The full results are available by contacting Delora Kerber at 503-682-4092. More information about UCMR 3 can be found at https://www.epa.gov/dwucmr/learn-about-unregulated-contaminant-monitoring-rule.

### **Water Source: Willamette River**

In April 2002, the City began operating the Willamette River Water Treatment Plant (WRWTP) with a sub-surface intake on the Willamette River. The water-intake line is screened to protect fish and to prevent debris from entering the treatment plant. The Willamette Valley watershed upstream of the Wilsonville WRWTP intake encompasses an area of approximately 8,400 square miles. Treated surface water from the Willamette River is the City's primary drinking-water source.

Wilsonville's previous source of groundwater (eight local wells) is still available for use in emergencies. These wells tap a large underground formation called the Columbia River Basalt Aquifer.

Since the opening of the WRWTP, the City has not needed to use any of the wells for drinking water. All of Wilsonville's water storage tanks and wells are covered and have security systems in place.



# Wilsonville Water Continues to Exceed Federal and State Standards

Since April 2002, when the Willamette River Water Treatment Plant began operating, the water produced by the City has exceeded all Federal and State drinking water standards for water quality and regulatory compliance.

The City's excellent drinking water quality begins with a high-quality source, coupled with a state-of-the-art treatment plant and a well-maintained water storage and distribution system.

From the Willamette River, water enters the plant to begin a five-step treatment process. The

treatment plant's multi-barrier approach utilizes the best available technology, including intermediate oxidation with ozone and 13 other sub-processes.

The City's contract with Veolia Water provides day-to-day operation and maintenance of the treatment facility. "Our partnership with Veolia and the technology used at our water plant make Wilsonville's drinking water among the best in the state," said Public Works Director Delora Kerber.

In November 2016 the Oregon Health Authority conducted a water system survey and determined the City of Wilsonville is a Top Performer.

**Lead in Your Drinking Water** 

Wilsonville is responsible for providing high-quality drinking water, but cannot control the variety of materials used in plumbing components.

Lead in drinking water is primarily from materials and components associated with service lines and home plumbing in older homes.

In 2015 Wilsonville tested 33 homes built 1983-1987 and found none above the action limit. These tests show that Wilsonville's drinking water is being properly treated for corrosion control in the distribution system. Testing will take place again in 2018.

Proper corrosion control practices are maintained by public water systems to protect consumers from potential lead and copper contamination within private plumbing systems.

When water has been sitting for several hours you can minimize the potential for lead exposure by flushing the tap for 30 seconds to 2 minutes before using water for drinking or cooking.

If present, elevated levels of lead can cause serious health problems, especially for pregnant women and young children. If you are concerned about lead in your water, you may wish to have your water tested. Information on lead in drinking water, testing methods, and steps you can take to minimize exposure is available from the Safe Drinking Water Hotline 1-800-426-4791 or at www.epa.gov/safewater/lead.

**Important Definitions** 

- Maximum Contaminant Level Goal (MCLG): The level of a contaminant in drinking water below which there is no known or expected risk to health. MCLGs allow for a margin of safety.
- Maximum Contaminant Level (MCL): The highest level of a contaminant that is allowed in drinking water. MCLs are set as close to the MCLGs as feasible using the best available treatment technology. MCLs are set at very stringent levels.
- Maximum Residual Disinfectant Level Goal (MRDLG): The level of a drinking water disinfectant below which there is no known or expected risk to health. MRDLGs do not reflect the benefits of the use of disinfectants to control microbial contamination.
- Maximum Residual Disinfectant Level (MRDL): The highest level of a disinfectant allowed in drinking water. There is convincing evidence that addition of a disinfectant is necessary for control of microbial contaminants.
- Treatment Technique (TT): A required process intended to reduce the level of a contaminant in drinking water.
- Action Level (AL): The concentration of a contaminant, which, if exceeded, triggers a
  treatment or other requirement which a water system must follow. For lead and copper, a water supply is in compliance with the drinking water standards if 90% of the
  samples are less than or equal to the "action level."
- Nephelometric Turbidity Units (NTU): A measure of light-scattering particulate in the water, or how clear the water is.
- ND: Not detected.
- ppm: parts per million or milligrams per liter (mg/L).
- **ppb**: parts per billion or micrograms per liter (μg/L.
- pCi/L: picocuries per liter (a measure of radioactivity).
- mrem/year: millirems per year (a measure of the radiation absorbed by the body).
- UCMR: Unregulated Contaminiants Monitoring Rule.

## **Water Treatment Step-by-Step**

**Step 1 – Intake**: River water flows through the intake screens and then it is pumped uphill to the plant for treatment.

Step 2 - Enhanced Coagulation,

**Sedimentation:** Raw water is treated with a coagulant and enters the Actiflo™ process, which quickly removes turbidity and other contaminants.



- **Step 3 Ozonation:** Clarified water from Actiflo™ is disinfected with ozone, an extremely powerful oxidizer which kills pathogenic organisms and breaks down taste and odor compounds.
- **Step 4 GAC Filtration:** Disinfected water passes through Granular Activated Carbon (GAC) filters which effectively remove turbidity and dissolved organic molecules.
- **Step 5 Secondary Disinfection & Storage:** Filtered water is treated with chlorine which protects the water as it travels through the distribution system to City reservoirs.


#### **Potential Source Water Contaminants**

In order to ensure that tap water is safe to drink, the U.S. Environmental Protection Agency (EPA) prescribes regulations that limit the amount of certain contaminants in water provided by public water systems. U.S. Food and Drug Administration regulations establish limits for contaminants in bottled water that must provide the same protection for public health.

The City of Wilsonville continuously meets or exceeds Federal and State requirements for safe drinking water. The sources of drinking water (both tap water and bottled water) include rivers, lakes, streams, ponds, reservoirs, springs and wells. Water traveling over the surface of the land or through the ground, dissolves naturally-occurring minerals and, in some cases, radioactive material, and can pick up substances resulting from the presence of animals or from human activity.

#### Potential Source water contaminants include:

- Microbial contaminants, such as viruses and bacteria, which may come from sewage treatment plants, septic systems, agricultural livestock operations and wildlife.
- Inorganic contaminants, such as salts and metals, which can be naturallyoccurring or result from urban stormwater runoff, industrial or domestic wastewater discharges, oil and gas production, mining or farming.
- Pesticides and herbicides, which may come from agriculture, urban stormwater runoff and residential uses.
- Organic chemical contaminants, including synthetic and volatile organic chemicals, which are byproducts of industrial processes and petroleum production, and can also come from gas stations, urban stormwater runoff and septic systems.
- Radioactive contaminants, which can be naturally-occurring or be the result of oil and gas production and mining activities.
- The City's surface water supply is moderately susceptible to contamination from potential contaminant sources (e.g. underground storage tanks). However, the risk to surface water quality is relatively small.



# **2017 Water Quality Data**

		Range			MCL/	MCLG/			
Detected Contaminant	Date Tested	Low	High	Avg.	MRDL	MRDLG	Potential Sources	Violation	
INORGANIC CONTAMINANTS									
Barium (ppm)	Quarterly	0.0032	0.0054	N/A	2	2	Discharges from drilling wastes and metal refineries; erosion of natural deposits	No	
Copper (ppm)	Quarterly	0.0131	0.0170	N/A	AL = 1.3	1.3	Corrosion of household plumbing systems; erosion of natural deposits	No	
Nitrate (ppm)	Quarterly	0.19	0.71	N/A	10	10	Runoff from fertilizer use; leaching from septic tanks, sewage; erosion of natural deposits	No	
DISINFECTION BYPRODUCTS, BYPRODUCT PRECURSORS, AND DISINFECTANT RESIDUALS									
Total Trihalomethanes (TTHMs) (ppb)	Quarterly	8.1	22.2	11.8	80	0	Byproduct of drinking water disinfection	No	
Haloacetic Acids (HAA5) (ppb)	Quarterly	3.5	11.4	5.7	60	N/A	Byproduct of drinking water disinfection	No	
Bromate (ppb)	Monthly	1.4	3.9	2.2	10	0	Byproduct of drinking water disinfection	No	
Total Organic Carbon¹ (ppm)	Quarterly	0.40	0.72	0.61	TT	N/A	Naturally present in the environment	No	
Chlorine (ppm)	Monthly	0.28	0.96	N/A	4.0	4.0	Water additive used to control microbes	No	
MICROBIOLOGICAL CONTAMINANTS									
Total Coliform Bacteria (20/mo.)	Monthly	ND			1 per month	0	Naturally present in the environment	No	
Turbidity (NTU)	Daily	0.04	0.08	N/A	TT <sup>2</sup>	N/A	Sediment/soil runoff	No	
RADIOACTIVE CONTAMINANTS <sup>3</sup>									
Beta/Photon emitters (mrem/yr)	1/29/2013	١	ND		4	0	Decay of natural and man-made deposits	No	
Alpha emitters (pCi/L)	1/29/2013		ID	N/A	15	0	Erosion of natural deposits	No	
Combined Radium (pCi/L)	1/29/2013	ND		N/A	5	0	Erosion of natural deposits	No	
Uranium (ug/L)	1/29/2013	ND		N/A	30	0	Erosion of natural deposits	No	
RESULTS OF LEAD AND COPPER TESTING SUMMER 2015⁴									
Lead (ppm)	8/11/15 – 8/13/15	0.002 (90th percentile)		N/A	AL = 0.015	0	Corrosion of household plumbing systems; erosion of natural deposits	No	
Copper (ppm)	8/11/15 – 8/13/15	0.005 (90th	0.005 (90th percentile)		AL = 1.3	1.3	Corrosion of household plumbing systems; erosion of natural deposits	No	
Third Unregulated Contaminant Monitoring Rule (UCMR 3) <sup>5</sup>									
Chlorate (ppb)	2014	43	130	87	N/A	N/A	Agricultural defoliant or desiccant; disinfection byproduct; and used in production of chlorine dioxide	No	
Chromium-6 (ppb)	2014	0.034	0.076	0.058	N/A	N/A	Naturally-occurring element; used in making steel and other alloys; chromium-3 or -6 forms are used for chrome plating, dyes and pigments, leather tanning, and wood preservation	No	
Strontium (ppb)	2014	36	41	37	N/A	N/A	Naturally-occurring element; historically, commercial use of strontium has been in the faceplate glass of cathode-ray tube televisions to block x-rays	No	
Vanadium (ppb)	2014	1	2.5	1.6	N/A	N/A	Naturally-occurring elemental metal; used as vanadium pentoxide which is a chemical intermediate and a catalyst	No	
Synthetic Organic Contaminants <sup>6</sup>									
Benzo(a)pyrene (ppb)	Quarterly	0.035	N/A	N/A	2	0	Leaching from linings of water storage tanks and distribution lines	No	
Di(2-ethylhexyl)adipate (ppb)	Quarterly	0.86	N/A	N/A	400	400	Discharge from chemical factories	No	

#### Footnote explanations:

- Total organic carbon (TOC) has no health effects, however, TOC provides a medium for the formation of disinfection byproducts (DBPs).
- TT is equal to or less than 0.3 NTU in 95% of samples each month.
- Radionuclides are sampled every nine years. This data represents the most recent test results.
- <sup>4</sup> Lead and copper are sampled every three years during the summer. There were no results for copper or lead that exceeded the action limits (AL) in 2015. New sampling is scheduled in 2018.
- <sup>5</sup> These contaminants are not currently regulated by the EPA. More information can be found at https://www.epa.gov/dwucmr/learn-about-unregulated-contaminant-monitoring-rule.
- <sup>6</sup> Detectable amounts of these contaminants were reported for the 10/12/16 quarterly sample. Repeat samples were all non-detect.

**Notice of Violation:** In March 2017 the City received a violation for not reporting enough samples during the sampling period. Upon notification, sampling schedules were updated. No adverse health risks are associated with this violation.