

15205 SW 74th Ave. Tigard, OR 97224 (503) 620-8200 Fax (503) 620-7074 Email: sales@meyersignco.com

June 27, 2019

City of Wilsonville Community Development Department Planning Division 29799 SW Town Center Loop East Wilsonville, OR 97070

Project: Bullwinkle's Entertainment 29111 Town Center Loop West Wilsonville, OR 97070

RE: Signage Modification- Installation of new freestanding identification sign cabinet with

ancillary LED message center cabinet.

To whom it may concern,

Please accept this written narrative from Meyer Sign Company of Oregon, Inc. (Meyer Sign Company) as agent for Scott Huish and Bullwinkle's Entertainment located at 29111 Town Center Loop West in Wilsonville, Oregon.

Meyer Sign Company herein proposes to manufacture (1) 52.9 square foot double sided / internally illuminated identification sign cabinet and (1) 18.6 square foot double sided LED illuminated message center cabinet and install said units on two (2) existing freestanding identification sign columns.

The combined total of the two proposed sign cabinets is 71.5 square feet. The existing internally illuminated freestanding identification sign cabinet resides at 72.5 square feet and will be removed and recycled.

Attached herein you will find color diagrams of the proposed freestanding identification signage, diagrams of the original freestanding identification signage, copies of the original sign engineering with footing details and calculations, and copies of the proposed sign engineering accounting for usage of the existing sign columns and footing details.



The following narrative will explore each applicable Code provision and present relative information.

Section 4.001.267

Sign: A device or display used or intended to be used for advertising purposes or used or intended to be used to inform or attract the attention of the public. "Sign" includes, where applicable, the structure, display surface, or other component parts of the device or display. Examples include, but are not limited to, advertising sign, banner, outdoor advertising sign, on-premises sign, temporary sign, window sign, message, light (other than a device used primarily to illuminate a building and/or premise), emblem, figure or, painting, mural, drawing, placard, or poster. The display of merchandise that is offered on the premises shall not be considered to be a sign unless it is attached to any exterior surface or structure of the building including, but not limited to, roofs, walls, marquees, monuments, or poles. The scope of the term "sign" does not depend on the content of the message or image conveyed. A sign does not include architectural or landscape features that may attract attention but do not convey a message or image considered speech, or trademark, protected under federal or state law.

F. Changeable copy sign. Any sign, digital or manual, which is designed to have the copy changed routinely and where the frequency of copy change does not exceed Section 4.001 Definitions. CHAPTER 4 - PLANNING AND LAND DEVELOPMENT PAGE A -24 ADMINISTRATION UPDATED JANUARY 2015 once every fifteen (15) minutes, except in emergency situations as requested by the City Manager or designee.

MEYER SIGN COMPANY RESPONSE:

The proposed freestanding identification sign ancillary cabinet matches the definition of a changeable copy sign; However, frequency of copy change to the sign will not exceed the total allowable by the City of Wilsonville

Section 4.156.04. Non-Conforming Signs. (.01) Non-Conforming Signs

Non-conforming signs, which may be non-conforming structures or non-conforming uses, are subject to the standards for non-conforming uses and non-conforming structures delineated in Sections 4.189 through 4.190. Except, however, that a nonconforming sign that is damaged beyond fifty percent (50%) of its value, as determined by the City Building Official, may only be reconstructed if the reconstructed sign meets all applicable zoning, structural, and electrical standards applicable at the time of reconstruction. Nothing in this Section is intended to impair any previously approved sign permit that has been issued by the City of Wilsonville, subject to state or federal law, or to require the removal of any sign that was legally erected or installed prior to the effective date of these regulations. In the event that a previously erected or installed sign no longer meets Section 4.156.05. Signs Exempt From Sign Permit Requirements. CHAPTER 4 -PLANNING AND LAND DEVELOPMENT PAGE C -21 GENERAL DEVELOPMENT REGULATIONS UPDATED JULY 2012 applicable City zoning standards it may remain in place, subject to the standards for non-conforming uses or nonconforming structures noted above. However, a sign that is required to be moved solely because of a public taking may be replaced on the site, and maintain its non-conforming status, subject to a Class II Sign Permit, provided the replacement sign is found to not increase in non-conformity to current code standards other than required setbacks.

MEYER SIGN COMPANY RESPONSE:

The existing sign is classified as a non-conforming sign based on its area which exceeds the allowed square footage for freestanding signs. However, the square footage of the newly proposed freestanding identification sign cabinets is less than the total square footage of the existing and previously permitted freestanding identification sign cabinets and better represents the on-site building signage, the business as a whole and the neighboring businesses. In addition, the newly proposed signage employs a progressive design which has been updated for the 21st Century.

Section 4.156.06. Prohibited Signs. (.01) Prohibited Signs.

The following signs are prohibited and shall not be placed within the City: D. Changeable copy signs that use lighting changed digitally, unless specifically approved through a waiver process connected with a Class III Sign Permit or Master Sign Plan. In granting a waiver for a digital changeable copy signs the DRB shall ensure the following criteria will be met:

1. The sign shall be equipped with automatic dimming technology which automatically adjusts the sign's brightness in direct correlation with ambient light conditions and the sign owner shall ensure appropriate functioning of the dimming technology for the life of the sign.

2. The luminance of the sign shall not exceed five thousand (5000) candelas per square meter between sunrise and sunset, and five hundred (500) candelas per square meter between sunset and sunrise.

MEYER SIGN COMPANY RESPONSE

The proposed ancillary freestanding sign cabinet is a changeable copy sign that matches the description of the listed prohibited sign. As stated by the code, the applicant is requesting a waiver for the addition of a changeable copy LED message center cabinet on the existing freestanding identification sign columns. The proposed sign will be equipped with the required automatic dimming controls as required by code.

Section 4.189. Non-Conforming Uses. (.02) Change of Use.

A. A non-conforming use may not be changed unless the change or replacement is to a use that is determined by the Planning Director to be no less conforming to the regulations for the zone district in which the use is located than the existing use.

MEYER SIGN COMPANY RESPONSE:

The proposed changeable copy LED message center display does not represent a change to the height or square footage of the existing sign cabinets and or "banners" which have been permitted through the City of Wilsonville multiple times each year.

In summary, we ask that you please accept this narrative and approve our request for the proposed freestanding identification sign modifications.

As previously mentioned, total sign square footage is being reduced, and the newly proposed signage will replace the extremely outdated design concept.

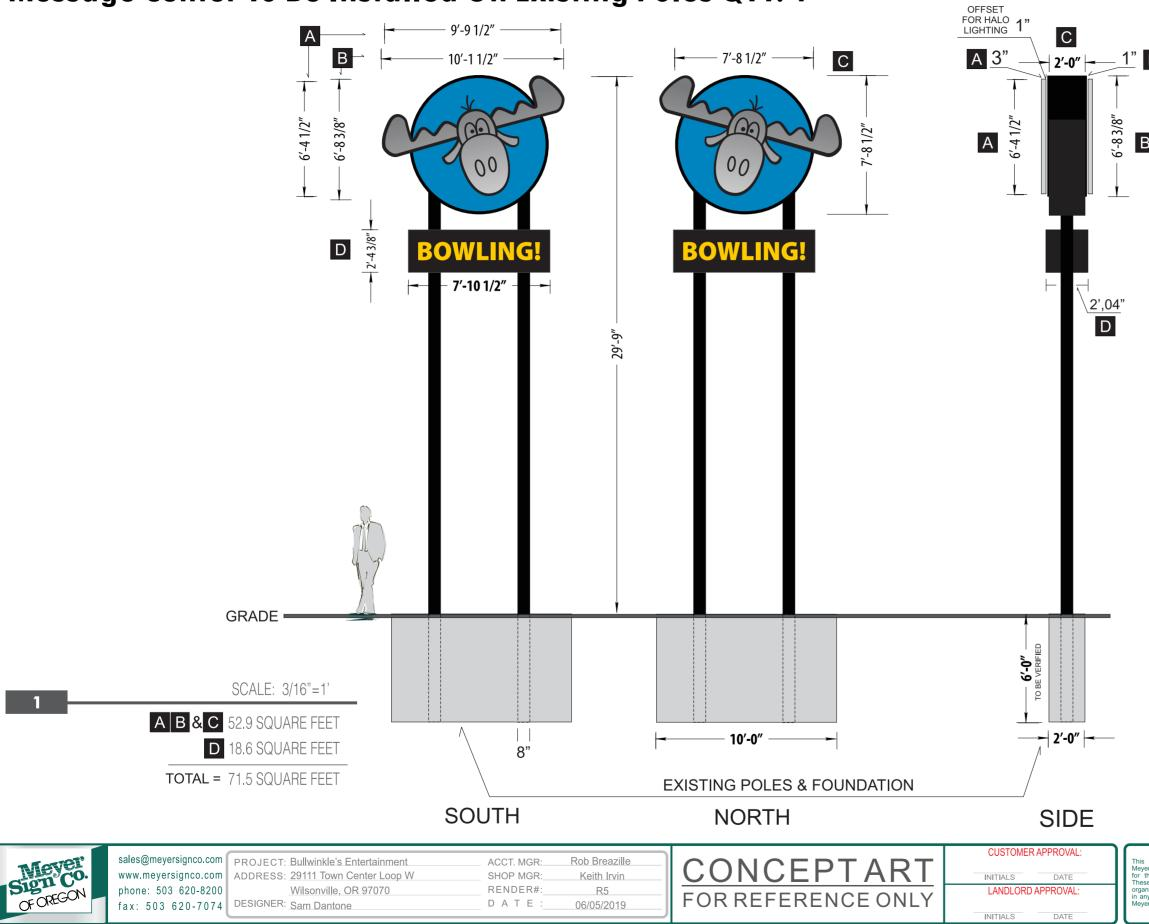
Additionally, the proposed LED message center unit will eliminate the need for temporary banners and will adhere to all city regulations regarding brightness, change of copy, etc.

Thank you for your kind consideration and please do not hesitate to contact our office should you have any questions or require additional information regarding this enclosure or any of its attachments.

Sincerely,

Frank Moore Meyer Sign Co. of Oregon, Inc. 503-620-8200 frank@meyersignco.com

Manufacture & Install New: Illuminated Double Faced Cabinet Pylon Sign With A Message Center To Be Installed On Existing Poles QTY: 1

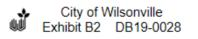


		LOGO	LIGHTING	WHITE LED / HALO
	A	REVERSE PAN	FACE	ALUMINUM / LAMINATED
			FACE LAMINATE	CHEM-METAL #927
			RETURN	3" ALUMINUM / PAINTED
			MOUNT	1" OFFSET
			COLORS	SEE COLOR KEY
В	D	LOGO BACKER	LIGHTING	NONE
	В	REVERSE PAN	FACE	ALUMINUM / PAINTED
			RETURN	1" ALUMINUM / PAINTED
			MOUNT	FLUSH TO CENTER CABINET
			COLORS	SEE COLOR KEY
		CENTER CABINET	LIGHTING	LED G26 TRICO DMX MULTI COLO
B	С	DOUBLE FACED	FACE	3/16" WHITE LEXAN
		DOODLETINGED	RETURN	24" ALUMINUM / PAINTED
			COLORS	SEE COLOR KEY
	D	MESSAGE CENTER		16 MM AMBER LED
	B		RETURN	28" ALUMINUM / PAINTED

MANUFACTURE & INSTALL NEW ILLUMINATED DOUBLE FACED CABINET PYLON SIGN WITH A MESSAGE CENTER TO BE INSTALLED ONTO EXISTING POLES AND FOUNDATION REMOVE OLD SIGN AND REPAINT POLES

	COLOR KEY	
	LAMINATE	CHEM-METAL #927 / VERTICAL GRAIN
A	PAINT	MP #41342SP BRUSHED ALUMINUM
BCD	PAINT	SATIN BLACK



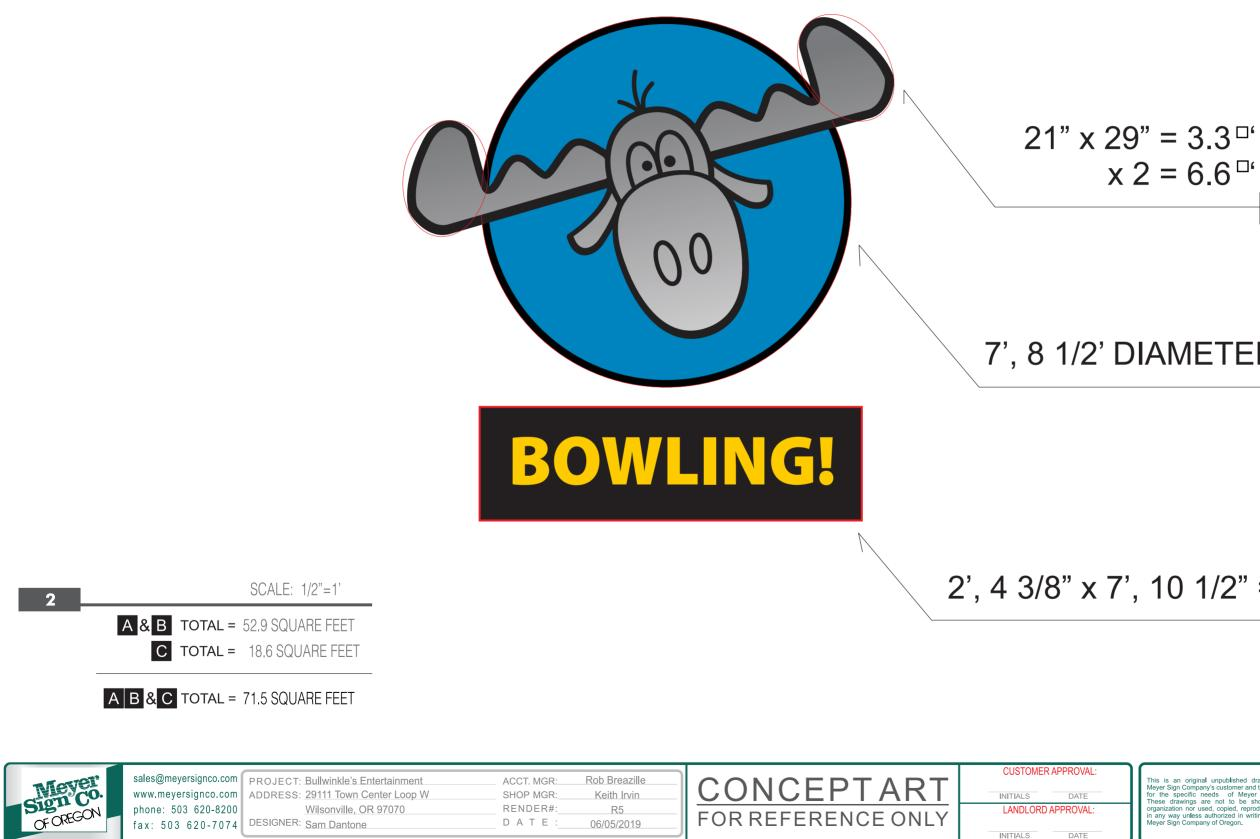


This is an original unpublished drawing created for Meyer Sign Company's customer and the project planned or the specific needs of Meyer Sign Customers. These drawings are not to be shown outside your organization nor used, copied, reproduced, or exhibited n any way unless authorized in writing by an officer of Meyer Sign Company of Oregon.

Attention:

Colors shown on this artwork are for representational purposes only. An inkjet printer, printing on copier or computer monitor display cannot exactly duplicate the true color of the materials used in the actual sign making process.

Pylon Sign Top Cabinet & Message Center Square Footage Calculation Illustration



x 2 = 6.6[□]' Α

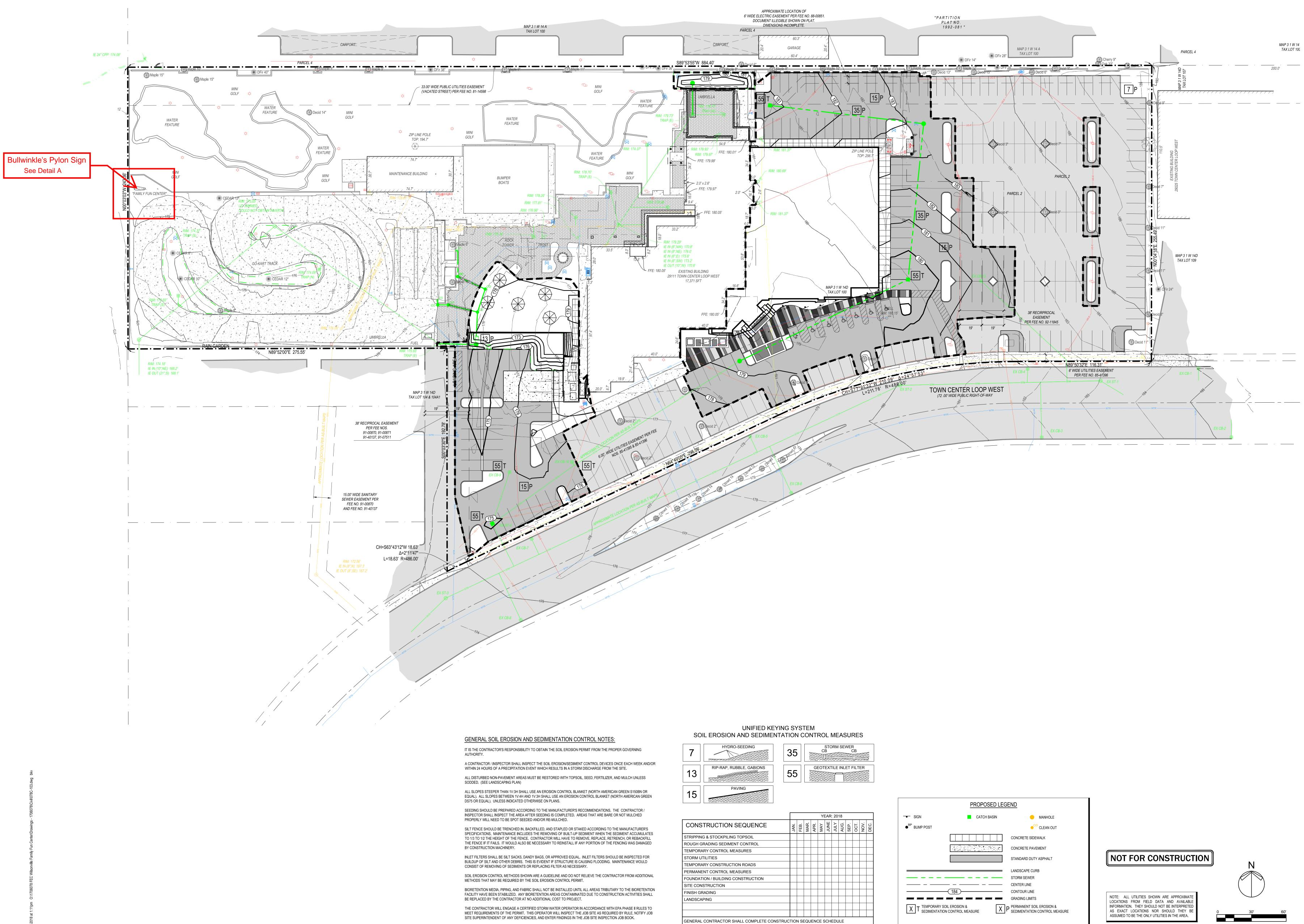
7', 8 1/2' DIAMETER = 46.25 □' В

2', 4 3/8" x 7', 10 1/2" = 18.6□' С

original unpublished drawing created for Company's customer and the project planned excific needs of Meyer Sign Customers.

Attention

Colors shown on this artwork are for representational purposes only. An inkjet printer, printing on copier or computer monitor display cannot exactly duplicate the true color of the materials used in the actual sign making process.



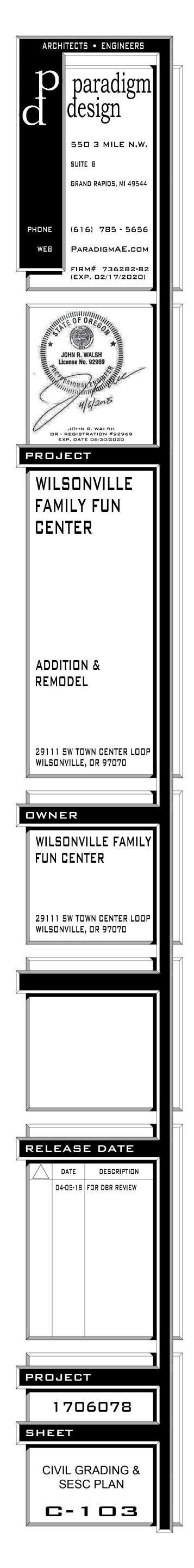
Site Plan

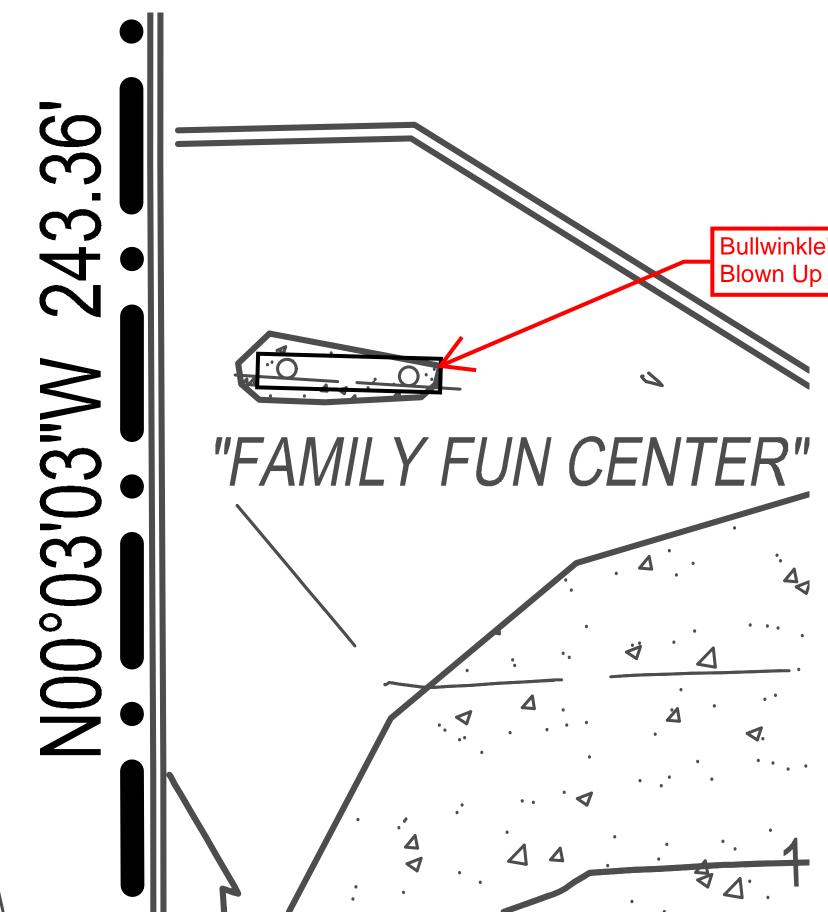
TOTAL DISTURBED AREA = 1.79 ACRES

7	HYDRO-SEEDING	35
13	RIP-RAP, RUBBLE, GABIONS	55
15	PAVING	

STORM	SEWER
СВ	CB
Salar and a state of the	
	STANK ST MARKE
GEOTEXTILE I	NLET FILTEF
State State State	
A DATA CONTRACTOR OF THE AL	2.2.2.2.2.2.2.2.2.2.2.2.2.2.2.2.2.2.2.
	CB

						T	EAF	₹: 20	018	2			
APR.	APR.	APR.	APR	APR.		МАΥ	JUNE	JULY		AUG.	SEP.	OCT.	NOV.
GENERAL CONTRACTOR SHALL COMPLETE CONSTRUCTION SEQUENCE SCHEDULE WHEN MAKING APPLICATION FOR SOIL EROSION CONTROL PERMIT.													
						MAY							AUG. 100 100 100 100 100 100 100 100 100 10





Never Sign Co. OF OREGON	

calos@moversignee.com	PROJECT. Bullwinkle's		FILE INFO:	REVISIONS:	CUSTOMER APPROVAL:	1
sales@meyersignco.com		ACCT. MGR:	DRAWING	DATE: BY:		1]
www.meyersignco.com	ADDRESS: 29111 Town Center Loc	PW.SHOP MGR:	DRAWING:	1- 0 0 2- 0 0	INITIALS DATE	f
phone: 503 620-8200	PHONE:	S C A L E :		3-00	LANDLORD APPROVAL:	
fax: 503 620-7074	DESIGNER: <u>TLM</u>	D A T E :	SHEET OF	4-00 5-00		117
· · · · · · · · · · · · · · · · · · ·				6-00	INITIALS DATE	11

Detail A

Bullwinkle's Pylon Sign Location

Inis is an original unpublished drawing created for Meyer Sign Company's customer and the project planned for the specific needs of Meyer Sign Customers. These drawings are not to be shown outside your organization nor used, copied, reproduced, or exhibited in any way unless authorized in writing by an officer of Meyer Sign Company of Oregon.

Attention:

Colors shown on this artwork are for representational purposes only An inkjet printer, printing on copier or computer monitor display cannot exactly duplicate the true color of the materials used in the actual sign making process.

Rob Breazile Meyer Sign Co. of Oregon 15205 SW 74th Ave. Tigard, OR, 97224 (503)620-8200 Ship To Address Meyer Sign Co. of Oregon 15205 SW 74th Ave. Tigard, OR, 97224 Quotation #: Quotation Date: Project Name: Prepared by:

Quote Valid:

2019-001459-007 5/31/2019 Bullwinkle's Jay Russamee 60 days

Optec Model: INF-MOD-16-R-V-P-D

Display Specifications

Product Line: LED Pixel Pitch: Matrix Size: Viewing Area: Cabinet Size: Color: Color Processing: LED's per pixel: Total # of LED's: Character Size: # of Lines/Char. Line: Brightness: Viewing Angle: Display Configuration:

Maintenance Door: Cabinet Design: Display Net Weight: Ventilation: Infinity 16.0mm 45 x 150 2' 4 3/8" x 7' 10 1/2" 2' 4 3/8" x 7' 10 1/2" x 6 11/16" Red Red 65,536 Shades Red: 2 27000 4.4 Inches 6 line(s), 25 characters 8000 NIT's (+-5%) 140 Degrees Horizontal (2 Cabinets -Double Face Primary/Secondary) Front Module 240.39 lbs. per face (+/- 10%) Rear Vent

Standard Features Dimming Levels: Dimming/Temp. Sensor: Crate: Software: Software: Software Upgrade: Software Training:

100 - Auto & Manual Included ViViD 5 Years Software Upgrades Webinar

Electrical & Venting Requirements

AC Power Required:SingTotal Boot Up Amps* (120V):9.2Regular Operating Amps* (120V):2.68Example Electrical Cost* (120V):US\$Venting Requirement*:176.1

Terms of Purchase

FOB: Payment Term: Delivery Lead Time*: Warranty*: Single Phase 120V or 240V 50/60Hz 9.2 2.68 US\$0.42/Day 176.57 CFM

Ontario, CA 30% Deposit, 70% Prior to Shipment 8 Weeks 5 Year Parts/In Factory Labor Warranty

1700 S. De Soto Place, Ontario, CA 91761 (800) 876-1668 www.optec.com

WHO ASCE7.10 Add MUM HEIGHT (h)	stresses du Verify that	of work is the the comparison ue to lateral loading do not ind all existing elements that are ng pages for structural notes	crease by more than <i>'</i> to be reused do not s	10% (section 3404.4).	ew configuration to verify that the ration or damage.	STERED PROFESS
$ \begin{array}{c} \mbox{tr} & \mbox{tr} $	WIND: K1 = 0.00 K2 = 1.00	(3 second gust) (ASCE 7-10 Figure 26.8-1) (ASCE 7-10 Figure 26.8-1)	GU	ST FACTOR (G) = 0.8 F = qz*G*Cf*0.6: (all	5 owable)	THE TO OB 20 TO THE OB
$ \frac{weim}{100} $	Kzt = 1.00 Kd = 0.85 Cf = 1.79 s = 10.07 B = 7.88	(ASCE Eqn. 26.8-1) (ASCE 7-10 Table 26.6-1) (ASCE 7-10 Figure 29.4-1) ft s/h = 0.34 ft B/s = 0.78	0.57 17.86 0.62 19.43 0.66 20.68	= 16.3 0 - 1 = 17.7 15' - = 18.9 20' -	5' 20' 25' 30'	
$ \begin{array}{ c c c c c c c c c c c c c c c c c c c$	Height to bottom (ft) 1.50 24.50 11.00 20.00	Height to top (ft) Area (sq. ft.) Wind loa (psf) 27.00 3.8 19.4 24.50 49.5 19.0	ad Force Height to (lbs) center (fl 74 25.75 940 22.25	:) (ft-lb) 1906 20915		200
$ \begin{array}{ c c c c c c c c c c c c c c c c c c c$	1.33 16.50 7.00 15.00 7.00 14.50 1.33 0.00 0.00 0.00 0.00 0.00	$\begin{array}{cccccc} 18.50 & 2.7 & 17.8 \\ 16.50 & 10.5 & 17.8 \\ 15.00 & 3.5 & 16.4 \\ 14.50 & 19.3 & 16.4 \\ 0.00 & 0 & 0.0 \\ 0.00 & 0 & 0.0 \end{array}$	48 17.50 187 15.75 57 14.75 316 7.25 0 0.00 0 0.00	840 2945 841 2291 0 0		
$\begin{array}{ c c c c c c c c c c c c c c c c c c c$	0.00 0.00 0.00 0.00 0.00 0.00 0.00 0.00 0.00 0.00 0.00 0.00	0.00 0 0.0 0.00 0 0.0 0.00 0 0.0 0.00 0 0.0 0.00 0 0.0 0.00 0 0.0 0.00 0 0.0	0 0.00 0 0.00 0 0.00 0 0.00 0 0.00 0 0.00	0 0 0 0		29'-9"
$\begin{array}{ c c c c c c c c c c c c c c c c c c c$	FORCES ON NEW Width Height to bottom (ft) 7.00 25.00	$\Sigma = 106 \qquad \Sigma$ CABINET CONFIGURATIO Height to Area Wind loa top (ft) (sq. ft.) (psf) 29.75 33.3 18.9	Ξ 1916 Σ N: Ξ Ξ ad Force Height to (lbs) center (ff 629 27.38	z = 35398 b Moment t) (ft-lb) 17219	R	
$ \begin{array}{ c c c c c c } \hline & 0.00 & 0.0 & 0.0 & 0.0 & 0 & 0.00 & 0 \\ \hline & 0.00 & 0.0 & 0.0 & 0.0 & 0 & 0.00 & 0 \\ \hline & 0.00 & 0.0 & 0.0 & 0 & 0.00 & 0 \\ \hline & 0.00 & 0.0 & 0.0 & 0 & 0.00 & 0 \\ \hline & 0.00 & 0.0 & 0.0 & 0 & 0.00 & 0 \\ \hline & 0.00 & 0.0 & 0.0 & 0 & 0.00 & 0 \\ \hline & & & & & \\ \hline & & & & \\ \hline & & & & \\ \hline & & & &$	1.3321.257.8820.007.8818.751.3315.00	$\begin{array}{ccccccc} 22.00 & 1.0 & 18.9 \\ 21.25 & 9.8 & 18.9 \\ 20.00 & 9.8 & 17.7 \\ 18.75 & 5.0 & 17.7 \\ 15.00 & 20.0 & 16.3 \\ 0.00 & 0.0 & 0.0 \end{array}$	19 21.63 185 20.63 174 19.38 89 16.88 326 7.50 0 0.00	411 3816 3371 1502 2445 0	<u>P</u>	Y
Σ = 100.0 Σ = 1819 Σ = 38094 Existing Moment: 35398 38094 ft-lb ft-lb % increase = 7.6% 10% OK Stresses have increased less than 10% and therefore the existing elements that are being reused to not need to be evaluated for the modified cabinet configuration (section 3404.4) 9570 SW Barbur Blvd Suite One Hundred Portland, OR 97219 Project Name Bullwinkle's Pylon Sign Project # 190682 Location 29111 Town Center Loop W, Wilsonville Oregon Client Meyer Sign Company of Oregon	 	0.00 0.0 0.0 0.00 0.0 0.0 0.00 0.0 0.0 0.00 0.0 0.0 0.00 0.0 0.0 0.00 0.0 0.0 0.00 0.0 0.0 0.00 0.0 0.0 0.00 0.0 0.0	0 0.00 0 0.00 0 0.00 0 0.00 0 0.00 0 0.00	0 0 0 0 0 0		
reused to not need to be evaluated for the modified cabinet configuration (section 3404.4) 9570 SW Barbur Blvd 9570 SW Barbur Blvd Project Name Bullwinkle's Pylon Sign Project # 190682 9570 SW Barbur Blvd Project Name 29111 Town Center Loop W, Wilsonville Oregon Project # 190682 0 Client Meyer Sign Company of Oregon Client Meyer Sign Company of Oregon	New Moment: % increase =	Σ = 100.0 Σ 35398 ft-lb 38094 ft-lb 7.6% < 10% OK	ς = 1819 Σ	= 38094	are being	δ″
Suite One Hundred Portland, OR 97219 Image: Content of the second of		not need to be evaluated fo	r the modified cabin	et configuration (secti	on 3404.4)	
A LL L E R		Suite One Hundred	-			110j000 #
Finite 303-246 1295	AILLE R	Phone 503.246.1250 Fax 503.246.1395	GSD			Page

GENERAL

THE CONTRACTOR IS RESPONSIBLE FOR VERIFICATION AND CORRELATION OF ALL ITEMS AND WORK NECESSARY FOR COMPLETION OF THE PROJECT AS INDICATED BY THE CONTRACT DOCUMENTS. SHOULD ANY QUESTION ARISE REGARDING THE CONTRACT DOCUMENTS OR SITE CONDITIONS, THE CONTRACTOR SHALL REQUEST INTERPRETATION AND CLARIFICATION FROM THE ENGINEER BEFORE BEGINNING THE PROJECT. THE ABSENCE OF SUCH REQUEST SHALL SIGNIFY THAT THE CONTRACTOR HAS REVIEWED AND FAMILIARIZED HIMSELF WITH ALL ASPECTS OF THE PROJECT AND HAS COMPLETE COMPREHENSION THEREOF. THE CONTRACTOR SHALL BE RESPONSIBLE FOR CONFORMANCE TO ALL SAFETY REGULATIONS DURING CONSTRUCTION.

THE CONTRACT DRAWINGS AND SPECIFICATIONS REPRESENT THE FINISHED STRUCTURE. UNLESS OTHERWISE SPECIFICALLY NOTED, THEY DO NOT INDICATE THE METHOD OF CONSTRUCTION OR CONSTRUCTION LOADS. ONLY THE CONTRACTOR SHALL PROVIDE ALL METHODS, DIRECTION AND RELATED EQUIPMENT NECESSARY TO PROTECT THE STRUCTURE, WORKMEN AND OTHER PERSONS AND PROPERTY DURING CONSTRUCTION. THE CONTRACTOR SHALL, AT HIS OWN EXPENSE, ENGAGE PROPERLY QUALIFIED PERSONS TO DETERMINE WHERE AND HOW TEMPORARY PRECAUTIONARY MEASURES SHALL BE USED AND INSPECT SAME IN THE FIELD. ANY MATERIAL NOT AS SPECIFIED OR IMPROPER MATERIAL INSTALLATION OR WORKMANSHIP SHALL BE REMOVED AND REPLACED WITH SPECIFIED MATERIAL IN A WORKMANLIKE MANNER AT THE CONTRACTOR'S EXPENSE.

THESE PLANS, SPECIFICATIONS, ENGINEERING AND DESIGN WORK ARE INTENDED SOLELY FOR THE PROJECT SPECIFIED HEREIN. MILLER CONSULTING ENGINEERS DISCLAIMS ALL LIABILITY IF THESE PLANS AND SPECIFICATIONS OR THE DESIGN, ADVICE AND INSTRUCTIONS ATTENDANT THERETO ARE USED ON ANY PROJECT OR AT ANY LOCATION OTHER THAN THE PROJECT AND LOCATION SPECIFIED HEREIN. OBSERVATION VISITS TO THE JOB SITE AND SPECIAL INSPECTIONS ARE NOT PART OF THE STRUCTURAL ENGINEER'S RESPONSIBILITY UNLESS THE CONTRACT DOCUMENTS SPECIFY OTHERWISE.

NON STRUCTURAL PORTIONS OF PROJECT, INCLUDING BUT NOT LIMITED TO PLUMBING, FIRE PROTECTION, LAND USE, SITE PLANNING, EROSION CONTROL, ELECTRICAL, MECHANICAL, FLASHING AND WATER-PROOFING ARE BEYOND THE SCOPE OF THESE DRAWINGS AND ARE PROVIDED BY OTHERS. EXISTING STRUCTURAL ELEMENTS ARE DESIGNED BY OTHERS.

IN ACCORDANCE WITH SECTION 1704.2 EXECPTION 1, NO SPECIAL INSPECTIONS ARE REQUIRED FOR [WELDS OR POST-INSTALLED ANCHORS] AS THE LOADING IS A MINOR FRACTION OF THE CAPACITY OF THESE ELEMENTS.

CONTRACTOR TO VERIFY ALL CONDITIONS PRIOR TO FABRICATION OR INSTALLATION. ENGINEER OF RECORD FOR THE PROJECT IS TO BE NOTIFIED IF CONDITIONS DIFFER FROM WHAT IS SHOWN ON THE DRAWINGS. **BUILDING CODE**

ALL PHASES OF THE WORK SHALL CONFORM TO THE 2014 OREGON STRUCTURAL SPECIALTY CODE, BASED ON THE 2012 INTERNATIONAL BUILDING CODE, INCLUDING ALL REFERENCE STANDARDS, UNLESS NOTED OTHERWISE.



	9570 SW Barbur Blvd Suite One Hundred	Project NameBullwinkle's Pylon Sign	_ Project # _	190682
	Portland, OR 97219	Location 29111 Town Center Loop W, Wilsonville Oregon		
		Client Meyer Sign Company of Oregon		
MILLER CONSULTING	Phone 503.246.1250 Fax 503.246.1395 www.miller-se.com	By GSD Ck'd CJM Date 6/17/19 Pa	ae .	2 of 3
ENGINEERS	www.miller-se.com		90	

DESIGN LOADS

THE FOLLOWING ARE THE DESIGN REQUIREMENTS:

STRUCTURAL DESIGN CRITERIA		
RISK CATEGORY	П	
WIND DESIGN DATA		
BASIC WIND SPEED (3 SEC GUST)	120 MPH	
EXPOSURE	В	

STRUCTURAL STEEL

STRUCTURAL STEEL

ALL STRUCTURAL AND MISCELLANEOUS STEEL SHALL BE ASTM A992 FOR W-SECTIONS AND ASTM A36 FOR ALL OTHER SECTIONS, PLATES AND BARS. ALL RECTANGULAR HSS SECTIONS SHALL BE ASTM A500, GRADE B, FY= 46000 PSI AND ALL ROUND HSS SECTIONS SHALL BE ASTM A500, GRADE B, FY = 42000 PSI. ALL STRUCTURAL STEEL PIPE SHALL BE ASTM A53, GRADE B, TYPE E OR S, FY= 35000 PSI. ALL STEEL IN CONTACT WITH ALUMINUM TO BE STAINLESS OR HAVE A PROTECTIVE BARRIER TO PREVENT CORROSION.

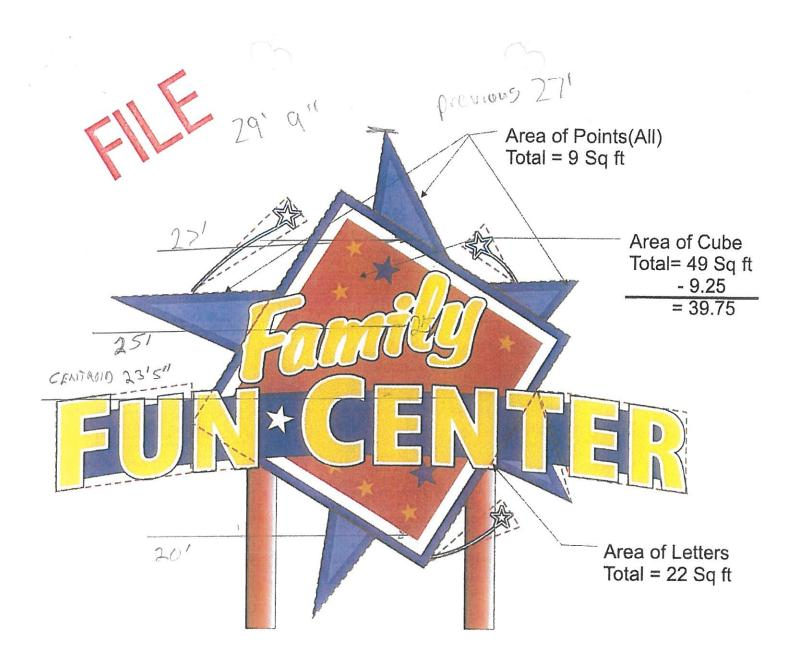
UNLESS NOTED OTHERWISE, ALL BOLTS TO BE ASTM A307 AND ALL ANCHOR RODS TO BE ASTM F1554 GRADE 36, WITH MATCHING NUTS. ALL FASTENERS IN CONTACT WITH ALUMINUM TO BE TYPE 304 STAINLESS STEEL WITH MATCHING NUTS OR HAVE A PROTECTIVE BARRIER TO PREVENT CORROSION. NUTS SHALL BE TIGHTENED TO A SNUG TIGHT CONDITION PER RESEARCH COUNCIL ON STRUCTURAL CONNECTIONS (RCSC) SPECIFICATION FOR STRUCTURAL JOINTS, SECTION 8.1.

ALL STRUCTURAL STEEL SHALL HAVE ONE COAT OF PRIMER, EXCEPT SURFACES TO BE EMBEDDED IN CONCRETE OR MASONRY. EMBEDDED SURFACES SHALL BE FREE OF CONTAMINANTS. ALL ZINC (GALV.) COATINGS ON IRON AND STEEL PRODUCTS SHALL CONFORM TO ASTM A123. REPAIRS OF GALVANIZED COATINGS ARE TO CONFORM TO ASTM A780. ALL EXPOSED STRUCTURAL STEEL TO HAVE ONE FINISH COAT OF RUST INHIBITING PAINT, COLOR BY OWNER.

ALL WELDING SHALL CONFORM TO AMERICAN WELDING SOCIETY (AWS) D1.1 USING E70XX ELECTRODES. WELD LENGTHS SHOWN ARE EFFECTIVE AS SPECIFIED PER THE SPECIFICATIONS OF THE AMERICAN INSTITUTE OF STEEL CONSTRUCTION (AISC). WELDING SHALL BE PERFORMED BY AWS CERTIFIED WELDERS FOR WELD TYPES SPECIFIED. WHERE WELD LENGTHS ARE NOT SHOWN, THE WELD SHALL BE FULL LENGTH OF MEMBERS BEING JOINED. ALL BUTT WELDS SHALL BE FULL PENETRATION WELDS UNLESS NOTED OTHERWISE ON STRUCTURAL DRAWINGS. ALL WELDS SHALL RECEIVE THE SAME FINISH COAT AS THE MEMBER BEING WELDED.



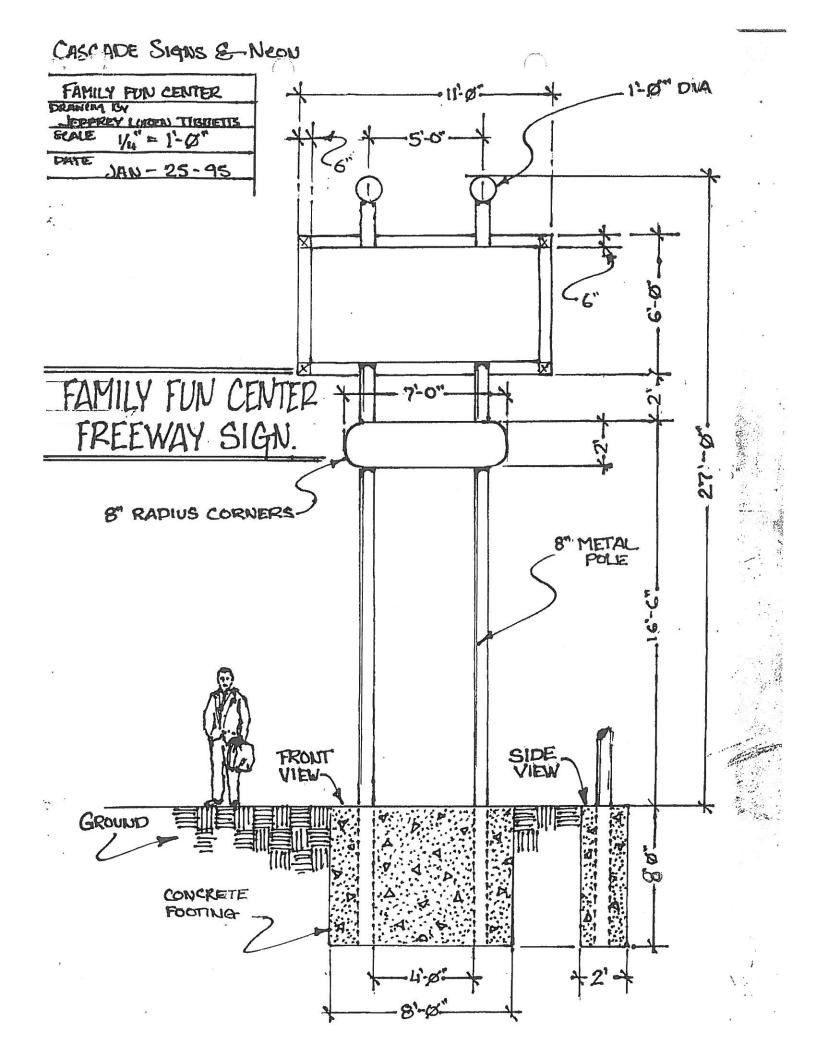
	9570 SW Barbur Blvd	Project NameBullwinkle's Pylon Sign Project	#190682
	Suite One Hundred Portland, OR 97219	Location 29111 Town Center Loop W, Wilsonville Oregon	
		Client Meyer Sign Company of Oregon	
MILLER CONSULTING	Phone 503.246.1250 Fax 503.246.1395 www.miller-se.com	By GSD Ck'd Date 6/17/19 Page	3 of 3
ENGINEERS			



Survey of Actual Sign Area

Sign Area	
Points = Cube = Letters = Neon Stars	9 Sq. Ft. 39.75 Sq. Ft. 22 Sq. Ft. s = 1.5 Sq. Ft.
Total =	72.5 Sq. Ft.
rt City o Exhibit B	of Wilsonville 3 DB19-0028

Free Standing Display



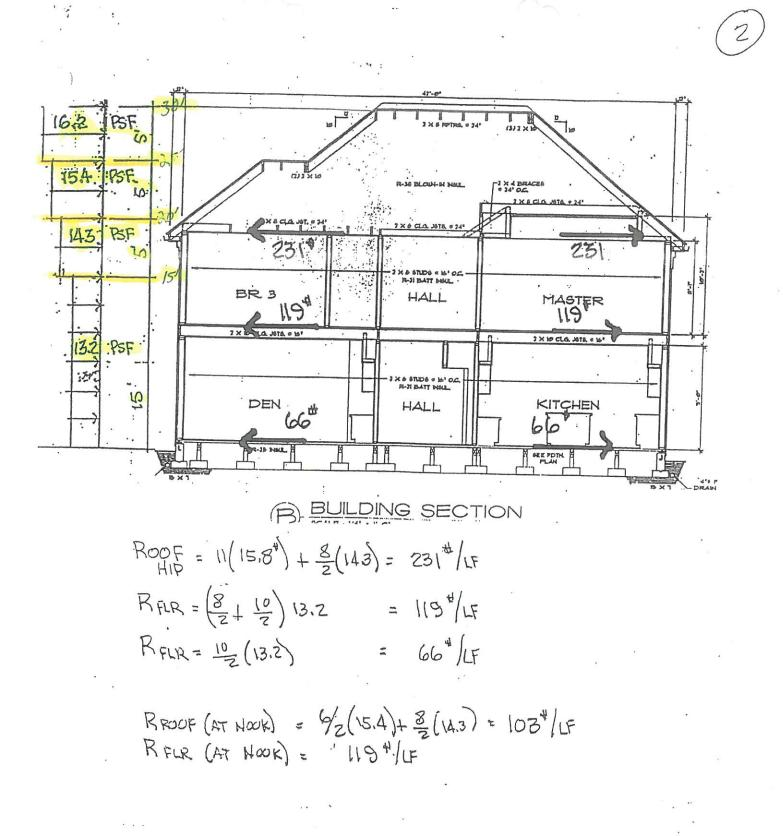
BUILDING ERMIT CITY OF WILSONVILLE 8445 S.W. Elligsen Road (503) 682-4960/682-4159 (Inspections) Mailing Address:	Permit No <u>B 95032</u> Date Issued <u>D-23-95</u> Issued By <u>BA</u>
30000 S.W. Town Center Loop East Wilsonville, OR 97070	
Building Address 29111 S.W. Town Center Loop West	Building Permit 20.50
Legal Description	State Surcharge1.03
Area of LotNo. Buildings on Lot	Plan Check Fee 13.33
Use of Existing Building(s) Fun Center	Fire/Life Safety
ValuationSq Footage	Drive/Sidewalk
Type ConstOccupancy Group	Sewer Connect
Owner Family Fun Center Phone 685-5000	Sewer Permit
Address 29111 S.W. Town Center Loop West	Storm SDC
City_Wilsonville_State_OR_Zip97070	Water Service
Plans byPhone	Street Systems
Address	Parks Develop
CityStateZip	Design Review
Contractor Cascade Signs Phone 378-0012	Other
Address2166 Wayside Terrace N.E.	Other
City_SalemState_ORZip97303	
City License # 3018 Builders Board # 64416	Sub-Total
Setbacks: FrontRearSides	Less Paid
All contractors and subcontractors are required to be licensed with	Other Credits
the City of Wilsonville and registered with the Builders Board of the	Total Due 34.86
State of Oregon under the provisions of ORS 701 and such registrations are in force and effect. (or) The permit applicant is exempt from registration with the Builders Board for the following reason(s): 	I hereby certify I have read and examined this application and know the same to be true and correct. All provisions of laws and ordinances governing this type of work will be complied with whether specified herein or not. The granting of a permit does not presume to give authority to violate or cancel the provisions of any other state or local law regulating construction or the performance of construction.
	Applicant's Signature Note: See important information on reverse side of permit copy.

White - Property File Yellow - Finance

Finance Pink - Builder

Green - Log

6 12/2/00 LOADS OATO FOOTING ORIGINAL SIAN BIG SIGN 6x11 + 0,75 x2,5 x2 66 + 3,25 = 70 \$ 20中 × 15~4 #4= 1078# APOLY NT 21.75' 1078# x 21,75' = 23446'# BANNER SIGH フメユニ川中 14年、14、3※年=200茶 A POLY AT 15,5' 200 × 15 5' = 3100 %' TOTAL MOMENT TO BASES 23446+3100=26546'# NEW SIGH 72.5 4 × 15.4"= 1116.5 # + 20" SURLHARGE" FOR HARGET >25 1137 * x 23,5'= 26720'# DIFFERENCE IN MOMENT AT BASE = 267201#-265461# = 1741# LESSTHAN 1% INCRIDEN.



ORIGINAL 2330

Walters, Don

From:Brown, MartinSent:Wednesday, December 02, 2009 1:47 PMTo:Walters, DonSubject:FW: Fun center

Don, would you add this to your file for the Fun Center sign project?

Martin

From: Lashbrook, Stephan Sent: Wednesday, December 02, 2009 10:58 AM To: Knoll, Dan Cc: Brown, Martin Subject: FW: Fun center

FYI

From: Edmonds, Blaise Sent: Wednesday, December 02, 2009 10:37 AM To: Lashbrook, Stephan; Pauly, Daniel; Neamtzu, Chris Subject: Fun center

Key topic points:

- In 1992 the City approved the Wilsonville Fun Center which involved several public hearings with large number of the public testifying. One of the largest land use public hearings in Wilsonville's history. Based on the public testimony, primarily from TMC residents, numerous conditions of approval were imposed to the Fun Center compatible with Town Center and with TMC. A condition of approval was imposed to restrict pennants and flags except for US flag.
- The Planning Division has the responsibility to uphold land use decisions made by our public citizen review commissions of which they have spent countless hours to make Wilsonville a better place to live.
- In January 2009, on my way to work I noticed a sign crew with a crane working on the sign and asked Dan Pauly to investigate. I was not sure if they were adding to the sign and if they had a building permit for its safety. I knew that the current sign was installed without a sign permit but the Planning Division had not received a complaint. So I was not canvassing the City for code violations.
- The City Council, PC, DRB public have invested a tremendous amount of time creating land development codes to assure the quality of life in Wilsonville that we see today. This includes sign regulations. This is what makes Wilsonville a well planned community.
- In 1992 a variance was approved for the subject free standing free sign to allow 27' height. According to Figure 18 in Section 4.156 no freestanding signs are allowed within the first fifteen feet from the property line, and at fifteen feet (15') from the property line they are only allowed to be a height of ten feet (10'). The current sign, for which approval is being sought, is twenty-nine feet, nine inches high (29'9").
- A building permit and a sign permit have not been approved for the current sign. The City had to notify the applicant should the sign fail during a wind storm or

another event and cause damage/injury to people traveling along I-5, Les Schwab and at the Fun Center.

• The Staff recommendation is a conditional approval involving the following key issues:

1) Approve the proposed wall mounted sign.

2) Approve the free standing/I-5 sign, but:

Deny the waiver to allow a 29'-9" sign but allow 27'-0" high sign.

Deny bare bulb neon tubing lighting.

1 Acres

Deny flag pennants at the batting cage structure based upon a prior DRB condition restricting the pennants.

Staff was prepared to recommend approval of the proposed revised MSP but the applicant failed to provide evidence relative to the sign code, not demonstrating his burden of proof to approve the revised MSP.


Staff wrote several letters to the applicant requesting more evidence to support the applicant's proposed MSP and it was not provided.

I hope this information is useful. I have a pre-application meeting at 11:00 with West Hills and another meeting at 1:00.

Thank you, Blaise Edmonds Manager of Current Planning City of Wilsonville 29799 SW Town Center Loop E Wilsonville, OR 97070

503-682-4960 Business 503-682-7025 Fax edmonds@ci.wilsonville.or.us

DISCLOSURE NOTICE: Messages to and from this e-mail address may be subject to the Oregon Public Records Law.



Planning Division		
	Development Permit Application	
at a da	Final action on development application or zone change is required within 120 days in accordance with provisions of ORS 227.175	
WILSONVILLE OREGON	A pre application conference is normally required prior to submittal of an application. Please visit the City's website for submittal requirements	
	Pre-Application Meeting Date:	
29799 SW Town Center Loop E, Wilsonville, OR 97070 Phone: 503.682.4960 Fax: 503.682.7025 Web: www.ci.wilsonville.or.us	Incomplete applications will not be scheduled for public hearing until all of the required materials are submitted.	
Applicant:	Authorized Representative:	
Name: TONY MCGRMICK		
Company: MEYER SIGN CO. of ONEDON	Name:	
Company: THE GER STORE ST. OF OFFICE	Company:	
Mailing Address: 15205 J.W. 74th AVE.	Mailing Address:	
City, State, Zip: <u>TIVANS</u> ON 97224 City, State, Zip:		
Phone: 971-232 5021 Fax:	Phone: Fax:	
E-mail: panats & Meyer SIUN CO. COM		
E-mail:	E-mail:	
Property Owner: Property Owner's Signature:		
Name:		
Company: MISONVILLE LAND PANTNERSHIP - 2001-1- Aleven		
Mailing Address: 29/11 J. N. TOWN CENTER LOOP When Mame: MRREN Date:		
City, State, Zip: NI/SONVILLE, ON 97070 Applicant's Signature: (If different from Property Owner)		
1 / / / ///		
Phone: Fax: Fax: Printed Name: INY MCUNMICK Date: 4/10/19		
E-mail: DANGENNE FUNCTION, COM Printed Name: 1009 11 Outrinter Date: 4/10/11		
Site Location and Description:		
Project Address if Available:		
Project Location: N.W. CONNER of PROPERTY		
Tax Map $\#(s)$: 31W147 Tax Lot $\#(s)$: 00100 County: \Box Washington $\#$ Clackamas		
Request: WE. AME ASKING FOR A 18. 6 30 FT MESSAGE CONTER AS PART		
of the Bullwinkles Approved Pylow SIGN.		
Project Type: Class I 🗉 Class II 🗉 Class III 🖬		
Residential	Industrial Other:	
Application Type(s):		
□ Annexation □ Appeal	Comp Plan Map Amend Parks Plan Review	
Final Plat Major Partition	Minor Partition Request to Modify	
 Plan Amendment Planned Development Request for Special Meeting Request for Time Extension 	Preliminary Plat Conditions Signs Signs	
 Request for Special Meeting Request for Time Extension SROZ/SRIR Review Staff Interpretation 	□ Stage I Master Plan □ Stage II Final Plan	
Type C Tree Removal Plan Tree Permit (B or C)	□ Temporary Use □ Variance 4 8 2019	
□ Villebois SAP □ Villebois PDP	□ Villebois FDP □ Other (describe)	
Zone Map Amendment Waiver(s)	□ Conditional Use BY:	
	City of Wilsonville Exhibit B4 DB19-0028	

1