PAWSITIVE ENDING, PUG REUNITED

On April 15, this sweet little Pug was reunited with Critter Cabana, after having been dognapped on January 9, 2023.

Images of the suspects involved were extracted from camera footage, which Wilsonville Police posted publicly with a request for identification help. Several tips rolled in, and Deputy Banfi was able to identify those involved, as well as orchestrate the Pug's return.

This case, incident 23-002169, now rests at the District Attorney's Office in Clackamas County.

Theft of livestock, companion pets, or removal of a wild animal removed from habitat or born of a wild animal removed from habitat, is considered a felony crime in the State of Oregon, ORS 164.055 (1) (e), (2) (a).

Thank you, Deputy Banfi, for a solid investigation.

Pictured Top Left: Critter Cabana employees with the rescued Pug













TWO ARRESTED DURING ROUTINE TRAFFIC STOP

Late on April 11, just after 8:00 p.m., Wilsonville Police Officers, made a routine traffic stop, citing the driver with ORS 811.265-Driver Failure to Obey a Traffic Control Device. The driver displayed difficulty focusing and was slow to respond to questions. His passenger was cited for not wearing a seatbelt.

During contact, multiple Tennessee driver licenses bearing pictures of the vehicle occupants, as well as of a third person, not present, and multiple checks bearing the various names, were discovered. Although the licenses pictured the persons in the vehicle, the names on them differed and multiple license numbers were listed. The checks matched the names on the driver's licenses and were each made payable to Target.

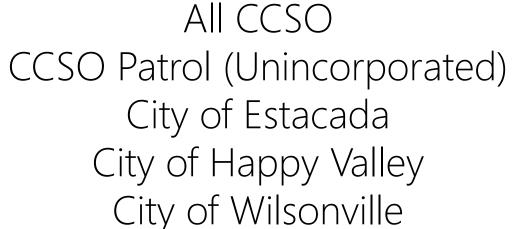
Ultimately, the subjects were identified as Alex Lacoy Wetenkamp, 37, and Clifford Alan Pluard, 61, both of Washington. Each was arrested and lodged at the Clackamas County Jail on charges that included multiple counts of *Identity Theft, Criminal Possession of Forged Instrument*, and *Forgery*, with Mr. Pluard receiving an additional charge of *False Info to Police*. This case now rests with the Clackamas County District Attorney's Office.

Quarterly MFR Patrol Measures

Person & Property Crimes

Q2 2022 – Q1 2023

(last 8 quarters)



Enhanced Law Enforcement District

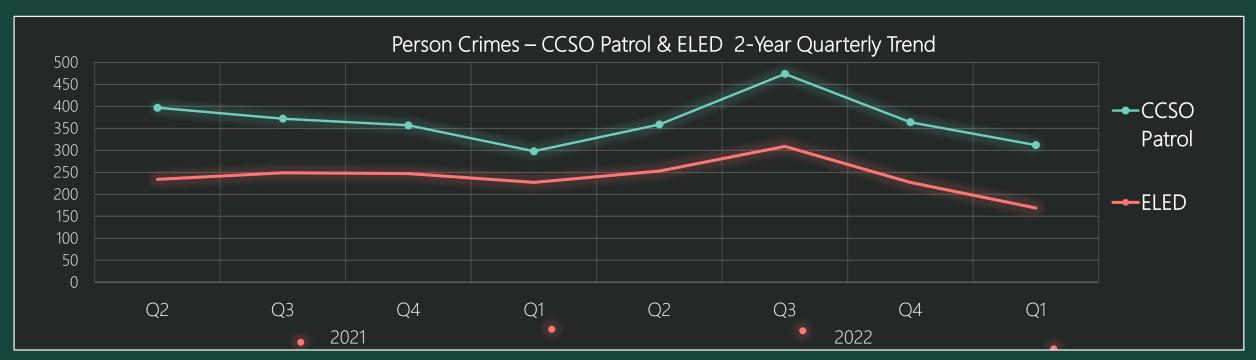


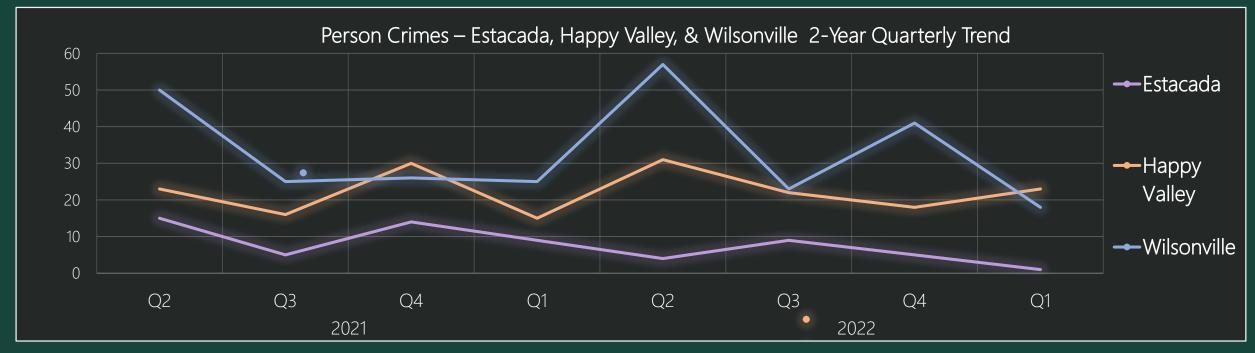






Person Crimes		2021			2022				2023
		Q2	Q3	Q4	Q1	Q2	Q3	Q4	Q1
All Programs	% Change	29.3%	-13.8%	2.2%	-18.7%	25.6%	17.0%	-19%	-17.3%
	# crimes	485	418	427	347	451	528	428	354
CCSO Patrol	% Change	24.1%	-6.3%	-4.0%	-16.5%	16.6%	32.0%	-23%	-14.3%
	# crimes	397	372	357	298	359	474	364	312
ELED	% Change	6.8%	6.4%	08%	-8.1%	9.1%	22.1%	-27%	-25.6%
	# crimes	234	249	247	227	253	309	227	169
Estacada	% Change	50.0%	-66.7%	180.0%	-35.7%	-55.6%	125.0%	-44%	-80.0%
	# crimes	15	5	14	9	4	9	5	1
Happy Valley	% Change	43.8%	-30.4%	62.5%	-50.0%	106.7%	-29.0%	-18%	27.8%
	# crimes	23	16	30	15	31	22	18	23
Wilsonville	% Change	72.4%	-50.0%	20.0%	-3.8%	111.1%	-59.6%	78%	-56.1%
	# crimes	50	25	26	25	57	23	41	18





Property Crimes		2021			2022			
	Q2	Q3	Q4	Q1	Q2	Q3	Q4	Q1
% Change	11.9%	11.3%	9.4%	-7.4%	-10.1%	5.5%	-3%	-9.3%
# crimes	2,087	2,323	2,542	2,385	2,203	2,325	2,255	2,045
% Change	14.0%	6.6%	11.9%	-10.1%	-6.2%	-0.5%	2%	-9.6%
# crimes	1,734	1,849	2,069	1,861	1,795	1,786	1,818	1,644
% Change	16.2%	1.0%	30.2%	-10.9%	-6.5%	-18.0%	4%	-30.2%
# crimes	1,338	1,352	1,760	1,524	1,456	1,181	1,232	860
% Change	5.0%	66.7%	17.1%	-27.5%	17.2%	0%	9%	-56.8%
# crimes	21	35	41	29	34	34	37	16
% Change	40.2%	47.8%	-3.5%	9.6%	-35.2%	38.7%	3%	-2.5%
# crimes	136	201	194	216	142	197	203	198
% Change	-13.7%	21.4%	13.4%	3.3%	-20.0%	32.7%	-36%	-5.1%
# crimes	196	238	270	279	232	308	197	187
	% Change # crimes % Change	Q2% Change11.9%# crimes2,087% Change14.0%# crimes1,734% Change16.2%# crimes1,338% Change5.0%# crimes21% Change40.2%# crimes136% Change-13.7%	Q2Q3% Change11.9%11.3%# crimes2,0872,323% Change14.0%6.6%# crimes1,7341,849% Change16.2%1.0%# crimes1,3381,352% Change5.0%66.7%# crimes2135% Change40.2%47.8%# crimes136201% Change-13.7%21.4%	Q2 Q3 Q4 % Change 11.9% 11.3% 9.4% # crimes 2,087 2,323 2,542 % Change 14.0% 6.6% 11.9% # crimes 1,734 1,849 2,069 % Change 16.2% 1.0% 30.2% # crimes 1,338 1,352 1,760 % Change 5.0% 66.7% 17.1% # crimes 21 35 41 % Change 40.2% 47.8% -3.5% # crimes 136 201 194 % Change -13.7% 21.4% 13.4%	Q2 Q3 Q4 Q1 % Change 11.9% 11.3% 9.4% -7.4% # crimes 2,087 2,323 2,542 2,385 % Change 14.0% 6.6% 11.9% -10.1% # crimes 1,734 1,849 2,069 1,861 % Change 16.2% 1.0% 30.2% -10.9% # crimes 1,338 1,352 1,760 1,524 % Change 5.0% 66.7% 17.1% -27.5% # crimes 21 35 41 29 % Change 40.2% 47.8% -3.5% 9.6% # crimes 136 201 194 216 % Change -13.7% 21.4% 13.4% 3.3%	Q2 Q3 Q4 Q1 Q2 % Change 11.9% 11.3% 9.4% -7.4% -10.1% # crimes 2,087 2,323 2,542 2,385 2,203 % Change 14.0% 6.6% 11.9% -10.1% -6.2% # crimes 1,734 1,849 2,069 1,861 1,795 % Change 16.2% 1.0% 30.2% -10.9% -6.5% # crimes 1,338 1,352 1,760 1,524 1,456 % Change 5.0% 66.7% 17.1% -27.5% 17.2% # crimes 21 35 41 29 34 % Change 40.2% 47.8% -3.5% 9.6% -35.2% # crimes 136 201 194 216 142 % Change -13.7% 21.4% 13.4% 3.3% -20.0%	Q2 Q3 Q4 Q1 Q2 Q3 % Change 11.9% 11.3% 9.4% -7.4% -10.1% 5.5% # crimes 2,087 2,323 2,542 2,385 2,203 2,325 % Change 14.0% 6.6% 11.9% -10.1% -6.2% -0.5% # crimes 1,734 1,849 2,069 1,861 1,795 1,786 % Change 16.2% 1.0% 30.2% -10.9% -6.5% -18.0% # crimes 1,338 1,352 1,760 1,524 1,456 1,181 % Change 5.0% 66.7% 17.1% -27.5% 17.2% 0% # crimes 21 35 41 29 34 34 % Change 40.2% 47.8% -3.5% 9.6% -35.2% 38.7% # crimes 136 201 194 216 142 197 % Change -13.7% 21.4% 13.4%	Q2 Q3 Q4 Q1 Q2 Q3 Q4 % Change 11.9% 11.3% 9.4% -7.4% -10.1% 5.5% -3% # crimes 2,087 2,323 2,542 2,385 2,203 2,325 2,255 % Change 14.0% 6.6% 11.9% -10.1% -6.2% -0.5% 2% # crimes 1,734 1,849 2,069 1,861 1,795 1,786 1,818 % Change 16.2% 1.0% 30.2% -10.9% -6.5% -18.0% 4% # crimes 1,338 1,352 1,760 1,524 1,456 1,181 1,232 % Change 5.0% 66.7% 17.1% -27.5% 17.2% 0% 9% # crimes 21 35 41 29 34 34 37 % Change 40.2% 47.8% -3.5% 9.6% -35.2% 38.7% 3% # crimes 136 2

