MONTHLY NEWS

## City of Wilsonville Police

volume 3 , issue 9 , published october 8, 2020 ,  $September\ 2020$ 

September's heat and unusually strong winds triggered an unprecedented wildfire event for Clackamas County and surrounding areas.

As members of the Clackamas County Sheriff's Office, Wilsonville Police were among the many responding. We were "all hands on deck" for severa days running and Chief Robert Wurpes headed up the County's command post.

Although the fires are considered contained at this time, for many people and their pets, picking up the pieces and rebuilding is just beginning.

For information about the fires, updates, and resources available to persons needing help, please visit: https://www.clackamas.us/wildfires.



On September 6, Wilsonville Police responded to a fatal traffic crash at SW Stafford Rd and SW Newland Rd. Christian Mei, 16, was the driver of a red 2001 Honda Acura. He lost control of his vehicle and crossed the centerline, where he struck an oncoming 2019 Audi SUV, occupied by a family of three. All parties were transported to medical; however, Mei's passenger, Nicholas King, also 16, was pronounced deceased at the scene.

These types of accidents are traumatic for all persons involved, and touch many lives--family, friends, communities, and first responders.







While patrolling on September 13, Wilsonville's Officer Justin Smith, a deputy with the Clackamas County Sheriff's Office happened across a male with a belt around his neck walking along SW Boones Ferry Rd near SW Nike Dr. The subject was behaving strangely and Officer Smith made contact. He soon recognized the subject was Isidro Patricio Aguilera Jr., a murder suspect wanted by Woodburn Police.

What gave him away so quickly? His distinctive tattoos.
Officer Isaiah Duckworth, another deputy with Clackamas
County, backed up Officer Smith and Mr. Aguilera Jr. was taken
into custody without incident. He was later remanded to
Woodburn Police.





Left: Officer Isaiah Duckworth, a deputy with Clackamas County

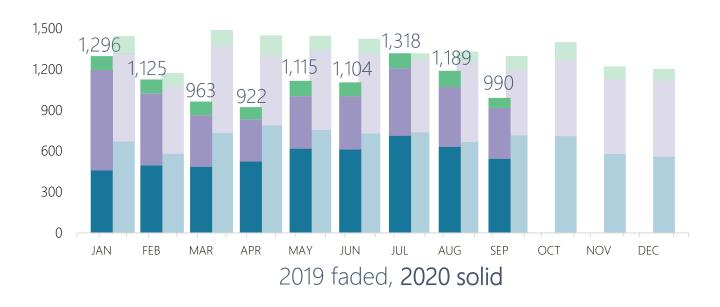
# WILSONVILLE MONTHLY ACTIVITY REPORT September 2020

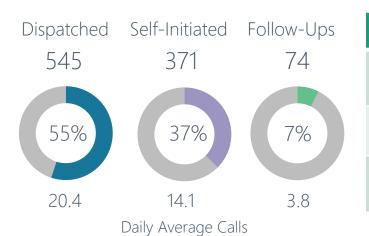


CITY OF WILSONVILLE POLICE DEPARTMENT 30000 SW Town Center Loop Wilsonville, OR 97070

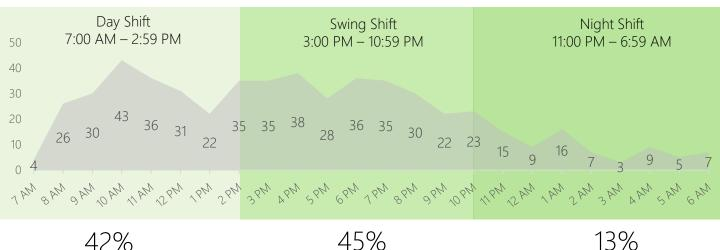
In Partnership with





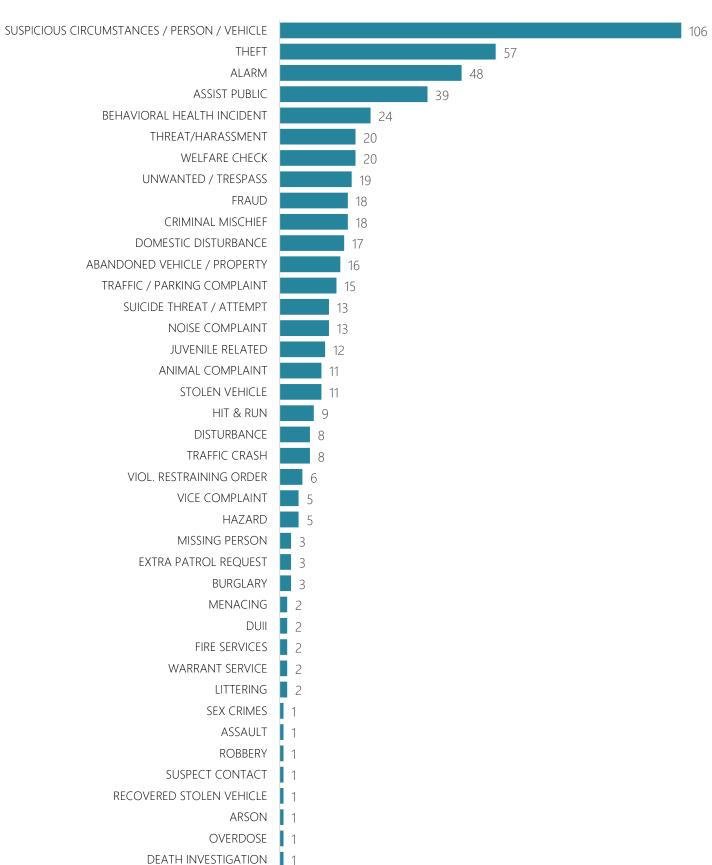


Median Hold & Response Times for Dispatched Calls										
Duration Type	All Calls	Priority 1 & 2 Calls								
Hold Duration (Input to Dispatch)	3:38	2:10								
Response Duration (Dispatch to Arrival)	5:57	5:13								

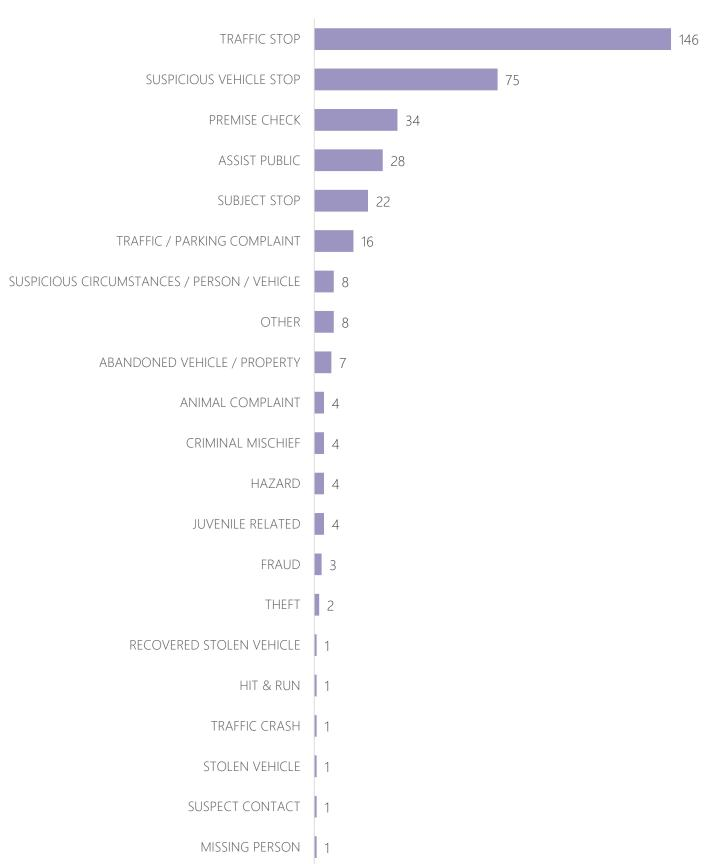


Dispatched Calls for Service Breakdown by Hour of Day & Shift Time Groupings (not actual breakdown of Wilsonville PD shift schedules)

#### Dispatched Call Types



#### Self-Initiated Call Types



## Dispatched Call Types

DISPATCHED CALL TYPE	lan	Feb	Mar	Apr	May	lun	Jul	Aug	Sen	Oct	Nov	Dec	2020 Monthly Trend Line
ABANDONED VEHICLE / PROPERTY	14	10	11	17	11	18	14	20	16	Oct	1401	Dec	^ ^
ALARM (3rd)	38	48	52	40	0	47	53	49	48				
	11	7	22	6	0	18	26	26	11				
ANIMAL COMPLAINT ARSON	0	0	0	0	0	0	0	0	1				~ ` ` `
ASSAULT	6	5	4	4	0	4	4	7	1				
ASSIST PUBLIC (5th)	24	32	36	28	9	43	62	35	39				
BEHAVIORAL HEALTH INCIDENT	7	24	18	8	0	16	25	11	24				
BURGLARY	8	7	7	1	0	5	3	10	3				
COVER OFFICER		1	0	0	1	1	4	4	0				<u> </u>
CRIMINAL MISCHIEF		7	5	10	16	21	13	22	18				
DEATH INVESTIGATION	0	4	1	0	3	4	2	4	1				^~~
DISTURBANCE	11	7	8	11	7	6	13	11	8				
DOMESTIC DISTURBANCE	16	19	32	21	31	36	23	27	17				
DUII	6	10	3	3	5	1	4	7	2				
EXTRA PATROL REQUEST	2	1	0	1	0	0	0	5	3				
FIRE SERVICES	6	7	8	3	0	7	5	7	2				
FRAUD	16	19	16	22	19	19	31	29	18				
HAZARD	3	7	3	5	4	3	5	6	5				$\sim$
HIT & RUN	7	11	10	13	12	9	15	17	9				
JUVENILE RELATED	18	17	23	17	15	24	22	14	12				
LITTERING	1	3	0	0	1	1	3	0	2				
MARINE PATROL	0	1	0	1	0	0	0	1	0				^ ^
MENACING	1	0	0	1	0	0	0	1	2				
MINOR IN POSSESSION	6	2	4	1	1	1	1	1	0				
MISSING PERSON	5	5	6	5	5	6	1	4	3				
NOISE COMPLAINT	10	9	17	16	20	21	16	15	13				
OTHER	0	2	1	5	2	2	4	0	0				
OVERDOSE	1	0	0	0	0	2	1	0	1				~
		1		_	1	0		0	0				<u> </u>
PREMISE CHECK	1		0	4			0	_	_				
PROMISCUOUS SHOOTING	1	0	2	3	1	0	0	3	0				$\sim$
PROWLER PURSUIT	0	0	0	1	0	0	0	0	0				^
RECOVERED STOLEN VEHICLE	1	1	2	2	5	3	2	1	1				
ROBBERY	0	0	0	0	1	1	1	0	1				
SEX CRIMES	4	0	2	3	1	0	4	3	1				— ×
SHOOTING	0	0	0	0	0	0	0	1	0				
STOLEN VEHICLE	_	8	9	9	17	8	11	10	11				
SUBJECT STOP		0	0	0	1	0	0	0	0				^
SUICIDE THREAT / ATTEMPT	_	16	8	14	8	10	11	14	13				
SUSPECT CONTACT	1	0	0	3	4	3	1	0	1				
SUSPICIOUS CIRCUMSTANCES / PERSON / VEHICLE (1st)	71	69	55	57	95	87	107	82	106				$\sim\sim$
SUSPICIOUS CIRCUMS LANCES / PERSON / VEHICLE (ISI) SUSPICIOUS VEHICLE STOP	_	0	0	0	0	0	0	0	0				
THEFT (2nd)	_	40	36	75	66	51	64	48	57				
THREAT/HARASSMENT	_	19	20	29	22	33	23	21	20				~~
TRAFFIC / PARKING COMPLAINT	_	11	9	25	19	18	26	22	15				
TRAFFIC / PARKING COMPLAINT	_	13	11	6	8	13	15	14	8				
TRAFFIC STOP	_	0	0	0	0	0	1	0	0				<u> </u>
UNWANTED / TRESPASS	_	17	13	20	22	23	27	24	19				
VICE COMPLAINT		7	4	1	2	7	4	0	5				~
VIOL. RESTRAINING ORDER	_	1	1	5	6	2	6	7	6				~~~
WARRANT SERVICE	_	1	1	0	2	0	1	0	2				~
WELFARE CHECK (4th)	_	26	24	28	40	40	58	50	20				
Grand Total													
Grand Total	.50	.50			.0.	015		0,5,5	5.5				

## Self-Initiated Call Types

SELF-INITIATED CALL TYPE	1	r_L	14	۸	14	l	Lal	A =	C	0-4	Mari	D	2020 M+
				-	May			_	-	Oct	NOV	Dec	2020 Monthly Trend Line
ABANDONED VEHICLE / PROPERTY	1	8	5	7	1	1	4	5	7				
ALARM		0	0	0	0	0	0	0	0				
ANIMAL COMPLAINT	7	2	2	5	0	4	4	3	4				
ASSAULT	1	0	0	0	0	0	0	0	0				
ASSIST PUBLIC (5th)	21	17	16	22	8	26	19	33	28				
CRIMINAL MISCHIEF	6	2	0	0	1	0	1	1	4				
DISTURBANCE	0	1	0	0	0	0	0	0	0				
DUII	_	0	1	0	0	0	0	1	0				
EXTRA PATROL REQUEST	15	9	0	3	4	2	3	3	0				
FIRE SERVICES	1	0	0	1	0	0	0	0	0				
FRAUD	2	2	1	0	0	2	2	3	3				
HAZARD	2	0	3	1	0	1	3	3	4				
HIT & RUN	0	1	2	1	0	0	0	0	1				
JUVENILE RELATED	1	1	2	0	0	0	0	1	4				
K9 REQUEST	0	0	1	0	1	0	1	1	0				
MINOR IN POSSESSION	3	2	0	0	0	0	0	0	0				
MISSING PERSON	0	0	0	0	0	0	0	0	1				
noise complaint	0	0	0	0	0	0	1	0	0				
OTHER	1	0	4	5	2	5	1	2	8				
PREMISE CHECK (2nd)	98	57	83	88	55	99	98	38	34				
PURSUIT	1	1	0	1	0	0	0	1	0				
RECOVERED STOLEN VEHICLE	1	1	1	4	2	0	1	0	1				
SEX CRIMES	0	0	3	0	0	1	0	1	0				
STOLEN VEHICLE	0	0	0	0	1	1	0	0	1				
SUBJECT STOP (4th)	30	19	12	19	22	34	28	29	22				
SUICIDE THREAT / ATTEMPT	0	0	0	0	1	0	0	0	0				
SUSPECT CONTACT	3	4	5	5	1	3	4	4	1				
SUSPICIOUS CIRCUMSTANCES / PERSON / VEHICLE	8	4	5	18	21	10	19	13	8				
SUSPICIOUS VEHICLE STOP (3rd)	84	62	52	60	51	58	103	78	75				
THEFT	5	2	1	2	2	3	2	1	2				
THREAT/HARASSMENT	_	0	2	1	0	0	0	0	0				
TRAFFIC / PARKING COMPLAINT	24	17	10	8	11	9	10	15	16				
TRAFFIC CRASH	_	3	1	1	1	1	2	0	1				
TRAFFIC STOP (1st)		308	161	53	183	122	188	199	146				~~~
UNWANTED / TRESPASS		1	0	2	1	1	0	0	0				
VICE COMPLAINT	_	0	0	1	0	0	0	1	0				
WARRANT SERVICE	9	2	3	1	0	3	1	1	0				
WELFARE CHECK	1	2	2	0	1	3	1	0	0				
Grand Total	721			309		389		_	371				

\*Top 5 call types in red

## Dispatched Call Types

Call Type	September									
Ca , po	2019	# Diff.	% Diff.	2020						
ABANDONED VEHICLE / PROPERTY	20	-4	-20%	16						
ALARM	59	-11	-19%	48						
ANIMAL COMPLAINT	26	-15	-58%	11						
ARSON	0	1	NC	1						
ASSAULT	5	-4	-80%	1						
ASSIST PUBLIC	46	-7	-15%	39						
BEHAVIORAL HEALTH INCIDENT	11	13	118%	24						
BURGLARY	3	No Change	No Change	3						
COVER OFFICER	1	-1	-100%	0						
CRIMINAL MISCHIEF	11	7	64%	18						
DEATH INVESTIGATION	1	No Change	No Change	1						
DISTURBANCE	5	3	60%	8						
DOMESTIC DISTURBANCE	24	-7	-29%	17						
DUII	6	-4	-67%	2						
EXTRA PATROL REQUEST	1	2	200%	3						
FIRE SERVICES	15	-13	-87%	2						
FRAUD	29	-11	-38%	18						
HAZARD	14	-9	-64%	5						
HIT & RUN	9	No Change	No Change	9						
JUVENILE RELATED	23	-11	-48%	12						
LITTERING	0	2	NC	2						
MENACING	0	2	NC	2						
MINOR IN POSSESSION	3	-3	-100%	0						
MISSING PERSON	9	-6	-67%	3						
NOISE COMPLAINT	6	7	117%	13						
OVERDOSE	0	1	NC	1						
PREMISE CHECK	2	-2	-100%	0						
PROMISCUOUS SHOOTING	1	-1	-100%	0						
RECOVERED STOLEN VEHICLE	2	-1	-50%	1						
ROBBERY	0	1	-30% NC	1						
SEX CRIMES	2	-1	-50%	1						
STOLEN VEHICLE				•						
	5	-3	120%	11						
SUICIDE THREAT / ATTEMPT	16	_	-19%	13						
SUSPECT CONTACT SUSPICIOUS CIRCUMSTANCES / PERSON /	1		No Change	1						
VEHICLE	78	28	36%	106						
THEFT	24	33	138%	57						
THREAT/HARASSMENT	21	-1	-5%	20						
TRAFFIC / PARKING COMPLAINT	23	-8	-35%	15						
TRAFFIC CRASH	14	-6	-43%	8						
UNWANTED / TRESPASS	22	-3	-14%	19						
VICE COMPLAINT	11	-6	-55%	5						
VIOL. RESTRAINING ORDER	4	2	50%	6						
WARRANT SERVICE	1	1	100%	2						
WELFARE CHECK	37	-17	-46%	20						
Grand Total	591	-46	-8%	545						

Increase

Decrease

## Self-Initiated Call Types

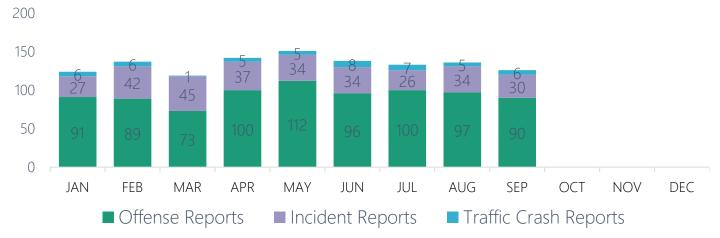
CUT	September								
Call Type	2019	# Diff.	% Diff.	2020					
ABANDONED VEHICLE / PROPERTY	11	-4	-36%	7					
ANIMAL COMPLAINT	8	-4	-50%	4					
ASSAULT	1	-1	-100%	0					
ASSIST PUBLIC	30	-2	-7%	28					
BEHAVIORAL HEALTH INCIDENT	2	-2	-100%	0					
BURGLARY	1	-1	-100%	0					
COVER OFFICER	2	-2	-100%	0					
CRIMINAL MISCHIEF	0	4	NC	4					
EXTRA PATROL REQUEST	2	-2	-100%	0					
FRAUD	4	-1	-25%	3					
HAZARD	1	3	300%	4					
HIT & RUN	3	-2	-67%	1					
JUVENILE RELATED	2	2	100%	4					
MISSING PERSON	1	No Change	No Change	1					
OTHER	7	1	14%	8					
PREMISE CHECK	30	4	13%	34					
RECOVERED STOLEN VEHICLE	0	1	NC	1					
SEX CRIMES	1	-1	-100%	0					
STOLEN VEHICLE	1	No Change	No Change	1					
SUBJECT STOP	23	-1	-4%	22					
SUSPECT CONTACT	4	-3	-75%	1					
SUSPICIOUS CIRCUMSTANCES / PERSON / VEHICLE	5	3	60%	8					
Suspicious vehicle stop	73	2	3%	75					
THEFT	2	No Change	No Change	2					
TRAFFIC / PARKING COMPLAINT	49	-33	-67%	16					
TRAFFIC CRASH	2	-1	-50%	1					
TRAFFIC STOP	302	-156	-52%	146					
UNWANTED / TRESPASS	1	-1	-100%	0					
VICE COMPLAINT	2	-2	-100%	0					
WARRANT SERVICE	3	-3	-100%	0					
WELFARE CHECK	4	-4	-100%	0					
Grand Total	577	-206	-36%	371					

Increase

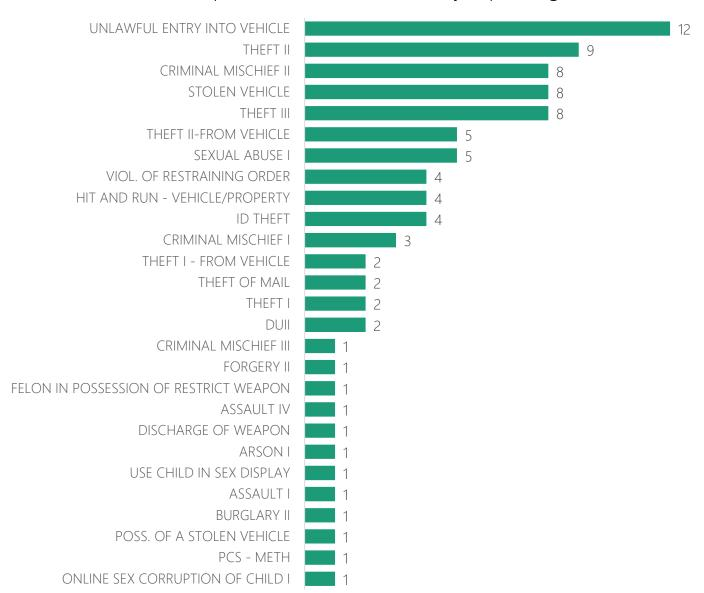
Decrease

NC = Not Calculable. A percentage difference is not calculable when the older value equals 0, as the newer value cannot divide into 0.

### Monthly Reports Written



#### Offense Reports Written Breakdown by Top Charge



In September 2020, 146 traffic stops were made within the city limits, resulting in 44 citations issued, 91 warnings given, and 6 offense/incident reports created. Of the 44 citations issued, 60 charges were included (see next slide).

