MONTHLY NEWS

City of Wilsonville Police

VOLUME 3 | ISSUE 11 | PUBLISHED DECEMBER 9, 2020 | November 2020



On November 2, Wilsonville Police responded to a call reporting a Mazda 5 exceeding 70 mph along SW Wilsonville Rd in front of the High School. Deputies Kiesel and Toops made contact, along with additional officers and a K9. One of the subjects, identified as Valentine Marius Pascu, was taken into custody on an outstanding warrant, along with new charges in Clackamas County. Seized on scene were several types and forms of drugs, along with identification and bank cards belonging to other people. This case has been referred to the District Attorney's Office.



Wilsonville and Happy Valley traffic deputies, Brenden McKoy and Tyler Van Wormer, respectively, with Washington County conducted several truck inspections on November 20. Truck inspections are made to ensure everyone's safety on the roadway. This picture was provided to Clackamas County by Washington County, and was taken by one of their drones.

Wilsonville Police were treated to Thanksgiving by members of The Light Of The World Church in Aurora, OR. Javier Cortez and fellow congregates brought prepackaged dinners, including pie, to those working that day. We extend our thanks and gratitude.



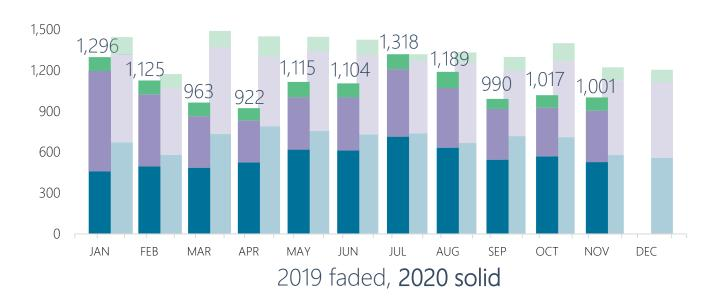
WILSONVILLE MONTHLY ACTIVITY REPORT November 2020



CITY OF WILSONVILLE POLICE DEPARTMENT 30000 SW Town Center Loop Wilsonville, OR 97070

In Partnership with

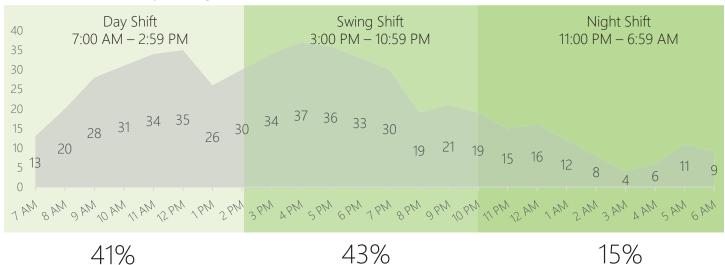




Dispatched	Self-Initiated	Follow-Ups
527	376	98
53%	38%	10%
17.6	12.5	3.3

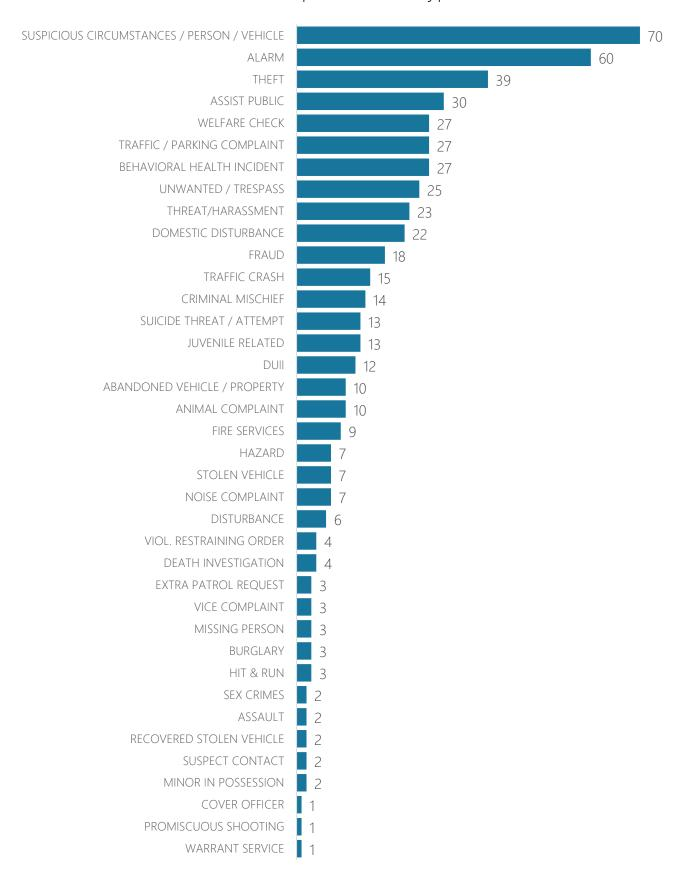
Median Hold & Response Times for Dispatched Calls										
Duration Type	All Calls	Priority 1 & 2 Calls								
Hold Duration (Input to Dispatch)	3:24	2:21								
Response Duration (Dispatch to Arrival)	5:18	4:55								

Daily Average Calls

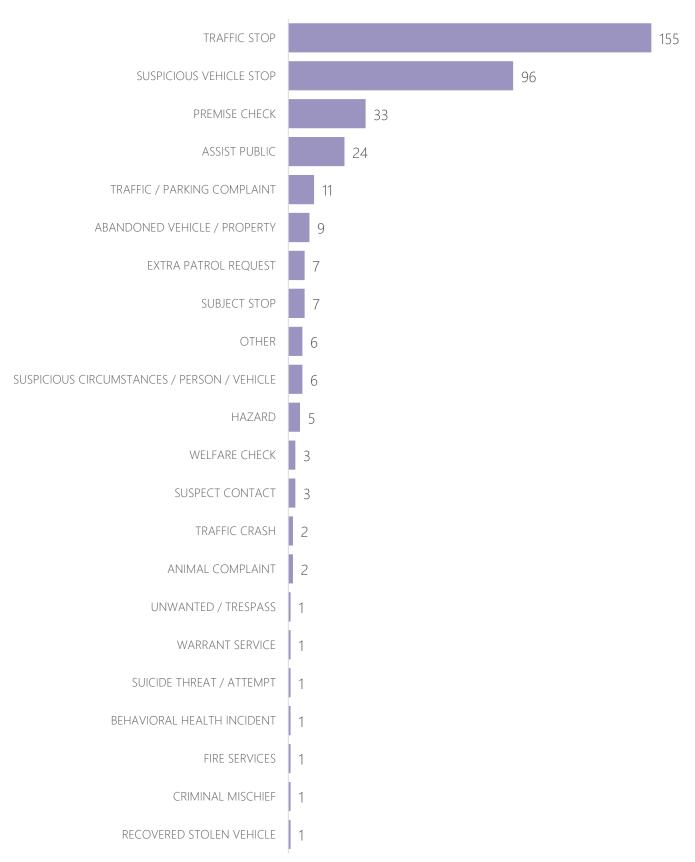


Dispatched Calls for Service Breakdown by Hour of Day & Shift Time Groupings (not actual breakdown of Wilsonville PD shift schedules)

Dispatched Call Types



Self-Initiated Call Types



Dispatched Call Types

DISPATCHED CALL TYPE	lan	Eah	Mar	Apr	May	lun	tot	Aug	San	Oct	Nov	Dec	2020 Monthly Trend Line
ABANDONED VEHICLE / PROPERTY				_					_			Dec	2020 Monthly Hend Line
·		10	11	17	11	18	14	20	16	10	10		
ALARM (3rd)	38	48	52	40	0	47	53	49	48	55	60		
ANIMAL COMPLAINT	11	7	22	6	0	18	26	26	11	18	10		~~ <u>`</u>
ARSON	0	0	0	0	0	0	0	0	1	0	0		
ASSAULT		5	4	4	0	4	4	7	1	4	2		
ASSIST PUBLIC (4th - tie)		32	36	28	9	43	62	35	39	44	30		
BEHAVIORAL HEALTH INCIDENT	7	24	18	8	0	16	25	11	24	20	27		~~~
BURGLARY		7	7	1	0	5	3	10	3	10	3		
COVER OFFICER		1	0	0	1	1	4	4	0	0	1		
CRIMINAL MISCHIEF		7	5	10	16	21	13	22	18	12	14		
DEATH INVESTIGATION		4	1	0	3	4	2	4	1	1	4		
DISTURBANCE DISTURBANCE (54)	11	7	8	11	7	6	13	11	8	8	6		
DOMESTIC DISTURBANCE (5th)		19	32	21	31	36	23	27	17	32	22		
DUII		10	3	3	5	1	4	7	2	5	12		~~~
EXTRA PATROL REQUEST FIRE SERVICES		7	0	1	0	7	0 5	5 7	3	10	3 9		~~~
	_	19	16	22	-	19		29	18				
FRAUD HAZARD	16 3	7	3	5	19 4	3	31 5	6	18	10 10	18 7		~ <u>~</u>
HAZARD HIT & RUN	7	11	10	13	12	9	15	17	9	11	3		
JUVENILE RELATED		17	23	17	15	24	22	14	12	16	13		- ^ ^
LITTERING	1	3	0	0	1	1	3	0	2	0	0		
MARINE PATROL	0	1	0	1	0	0	0	1	0	0	0		
MENACING	1	0	0	1	0	0	0	1	2	3	0		
MINOR IN POSSESSION		2	4	1	1	1	1	1	0	1	2		
MISSING PERSON		5	6	5	5	6	1	4	3	2	3		
NOISE COMPLAINT	10	9	17	16	20	21	16	15	13	12	7		
OTHER		2	1	5	2	2	4	0	0	0	0		
OVERDOSE	1	0	0	0	0	2	1	0	1	0	0		
PREMISE CHECK		1	0	4	1	0	0	0	0	0	0		
PROMISCUOUS SHOOTING	1	0	2	3	1	0	0	3	0	1	1		~
PROWISCOUS SHOOTING PROWLER		1	2	0	1	1	1	0	0	2	0		
PURSUIT		0	0	1	0	0	0	0	0	0	0		
RECOVERED STOLEN VEHICLE	1	1	2	2	5	3	2	1	1	1	2		
ROBBERY		0	0	0	1	1	1	0	1	2	0		
SEX CRIMES		0	2	3	1	0	4	3	1	4	2		
SHOOTING		0	0	0	0	0	0	1	0	0	0		
STOLEN VEHICLE		8	9	9	17	8	11	10	11	6	7		
SUBJECT STOP		0	0	0	1	0	0	0	0	0	0		
SUICIDE THREAT / ATTEMPT		16	8	14	8	10	11	14	13	9	13		
SUSPECT CONTACT		0	0	3	4	3	1	0	1	1	2		
SUSPICIOUS CIRCUMSTANCES / PERSON / VEHICLE (1st)		69	55	57	95	87	107	82	106	85	70		
SUSPICIOUS VEHICLE (ISU		0	0	0	0	0	0	0	0	0	0		
THEFT (2nd)		40	36	75	66	51	64	48	57	49	39		
THREAT/HARASSMENT		19	20	29	22	33	23	21	20	18	23		~~
TRAFFIC / PARKING COMPLAINT		11	9	25	19	18	26	22	15	21	27		
TRAFFIC / PARKING COMPLAINT		13	11	6	8	13	15	14	8	12	15		
TRAFFIC STOP		0	0	0	0	0	1	0	0	0	0		
UNWANTED / TRESPASS		17	13	20	22	23	27	24	19	13	25		
VICE COMPLAINT		7	4	1	2	7	4	0	5	5	3		\sim
VICE COMPLAINT VIOL. RESTRAINING ORDER		1	1	5	6	2	6	7	6	8	4		
VIOL. RESTRAINING ORDER WARRANT SERVICE		1	1	0	2	0	1	0	2	0	1		
WARRANT SERVICE WELFARE CHECK (4th - tie)		26	24	28	40	40	58	50	20	37	27		~~~
WELFARE CHECK (4th - tie) Grand Total													
Grand Total	400	430	400	J24	404	כוט	7 13	033	747	209	321		

Self-Initiated Call Types

SELF-INITIATED CALL TYPE	Jan	Feb	Mar	Apr	Мау	Jun	Jul	Aug	Sep	Oct	Nov	Dec	2020 Monthly Trend Line
ABANDONED VEHICLE / PROPERTY	1	8	5	7	1	1	4	5	7	5	9		
ALARM	1	0	0	0	0	0	0	0	0	1	0		
ANIMAL COMPLAINT	7	2	2	5	0	4	4	3	4	2	2		
ASSAULT	1	0	0	0	0	0	0	0	0	0	0		
ASSIST PUBLIC (4th)	21	17	16	22	8	26	19	33	28	21	24		
BEHAVIORAL HEALTH INCIDENT		0	0	0	0	0	0	0	0	1	1		_
CRIMINAL MISCHIEF		2	0	0	1	0	1	1	4	0	1		
DEATH INVESTIGATION	0	0	0	0	0	0	0	0	0	1	0		
DISTURBANCE	0	1	0	0	0	0	0	0	0	1	0		
DUII	0	0	1	0	0	0	0	1	0	0	0		
EXTRA PATROL REQUEST	15	9	0	3	4	2	3	3	0	0	7		
FIRE SERVICES	1	0	0	1	0	0	0	0	0	0	1		
FRAUD	2	2	1	0	0	2	2	3	3	1	0		_
HAZARD	2	0	3	1	0	1	3	3	4	1	5		~~~
HIT & RUN	0	1	2	1	0	0	0	0	1	0	0		
JUVENILE RELATED	1	1	2	0	0	0	0	1	4	0	0		
K9 REQUEST	0	0	1	0	1	0	1	1	0	0	0		
MINOR IN POSSESSION	3	2	0	0	0	0	0	0	0	0	0		
MISSING PERSON	0	0	0	0	0	0	0	0	1	1	0		
noise complaint	0	0	0	0	0	0	1	0	0	0	0		
OTHER	1	0	4	5	2	5	1	2	8	2	6		~~~
PREMISE CHECK (3rd)	98	57	83	88	55	99	98	38	34	26	33		< _
PURSUIT	1	1	0	1	0	0	0	1	0	0	0		
RECOVERED STOLEN VEHICLE	1	1	1	4	2	0	1	0	1	0	1		
SEX CRIMES	0	0	3	0	0	1	0	1	0	0	0		
STOLEN VEHICLE	0	0	0	0	1	1	0	0	1	0	0		
SUBJECT STOP	30	19	12	19	22	34	28	29	22	22	7		
SUICIDE THREAT / ATTEMPT	0	0	0	0	1	0	0	0	0	0	1		
SUSPECT CONTACT	3	4	5	5	1	3	4	4	1	0	3		
SUSPICIOUS CIRCUMSTANCES / PERSON / VEHICLE	8	4	5	18	21	10	19	13	8	6	6		
SUSPICIOUS VEHICLE STOP (2nd)	84	62	52	60	51	58	103	78	75	94	96		
THEFT	5	2	1	2	2	3	2	1	2	1	0		
THREAT/HARASSMENT	1	0	2	1	0	0	0	0	0	1	0		~
TRAFFIC / PARKING COMPLAINT (5th)	24	17	10	8	11	9	10	15	16	10	11		
TRAFFIC CRASH		3	1	1	1	1	2	0	1	1	2		
TRAFFIC STOP (1st)		308	161	53	183	122	188	199	146	154	155		
UNWANTED / TRESPASS	_	1	0	2	1	1	0	0	0	0	1		~~~
VICE COMPLAINT	_	0	0	1	0	0	0	1	0	0	0		
VIOL. RESTRAINING ORDER		0	0	0	0	0	0	0	0	1	0		
WARRANT SERVICE	9	2	3	1	0	3	1	1	0	1	1		
WELFARE CHECK		2	2	0	1	3	1	0	0	1	3		
Grand Total		528		309	370	389	496	437	371	355			

*2020 Top 5 call types in red

Dispatched Call Types

Dispotahad Call Tupa	November								
Dispatched Call Type	2019	# Diff.	% Diff.	2020					
DUII	2	10	500%	12					
DEATH INVESTIGATION	1	3	300%	4					
EXTRA PATROL REQUEST	1	2	200%	3					
SUICIDE THREAT / ATTEMPT	6	7	117%	13					
SEX CRIMES	1	1	100%	2					
NOISE COMPLAINT	4	3	75%	7					
BEHAVIORAL HEALTH INCIDENT	17	10	59%	27					
CRIMINAL MISCHIEF	9	5	56%	14					
MISSING PERSON	2	1	50%	3					
THEFT	26	13	50%	39					
STOLEN VEHICLE	5	2	40%	7					
TRAFFIC / PARKING COMPLAINT	20	7	35%	27					
UNWANTED / TRESPASS	20	5	25%	25					
THREAT/HARASSMENT	19	4	21%	23					
DISTURBANCE	5	1	20%	6					
WELFARE CHECK	23	4	17%	27					
ABANDONED VEHICLE / PROPERTY	9	1	11%	10					
DOMESTIC DISTURBANCE	22	0	No change	22					
HAZARD	7	0	No change	7					
RECOVERED STOLEN VEHICLE	2	0	No change	2					
SUSPECT CONTACT	2	0	No change	2					
TRAFFIC CRASH	15	0	No change	15					
VICE COMPLAINT	3	0	No change	3					
FIRE SERVICES	9	0	No change	9					
ASSIST PUBLIC	31	-1	-3%	30					
FRAUD	19	-1	-5%	18					
SUSPICIOUS CIRCUMSTANCES / PERSON / VEHICLE	75	-5	-7%	70					
ALARM	65	-5	-8%	60					
VIOL. RESTRAINING ORDER	6	-2	-33%	4					
JUVENILE RELATED	20	-7	-35%	13					
BURGLARY	5	-2	-40%	3					
ANIMAL COMPLAINT	19	-9	-47%	10					
PROMISCUOUS SHOOTING	2	-1	-50%	1					
ASSAULT	5	-3	-60%	2					
WARRANT SERVICE	3	-2	-67%	1					
COVER OFFICER	4	-3	-75%	1					
HIT & RUN	14	-11	-79%	3					
ARSON	1	-1	-100%	0					
MENACING	1	-1	-100%	0					
OVERDOSE	1	-1	-100%	0					
PREMISE CHECK	1	-1	-100%	0					
PROWLER	1	-1	-100%	0					
ROBBERY	1	-1	-100%	0					
SHOOTING	1	-1	-100%	0					
MINOR IN POSSESSION	0	2	NC	2					
Grand Total	505	22	4%	527					

Increase

Decrease

NC = Not Calculable. A percentage difference is not calculable when the older value equals 0, as the newer value cannot divide into 0.

Self-Initiated Call Types

Calf Initiated Call Type	November								
Self-Initiated Call Type	2019	# Diff.	% Diff.	2020					
EXTRA PATROL REQUEST	1	6	600%	7					
HAZARD	2	3	150%	5					
SUSPICIOUS VEHICLE STOP	57	39	68%	96					
SUSPECT CONTACT	2	1	50%	3					
ASSIST PUBLIC	17	7	41%	24					
ABANDONED VEHICLE / PROPERTY	7	2	29%	9					
OTHER	5	1	20%	6					
SUSPICIOUS CIRCUMSTANCES / PERSON /	5	1	20%	6					
TRAFFIC CRASH	2	0	No change	2					
PREMISE CHECK	51	-18	-35%	33					
TRAFFIC / PARKING COMPLAINT	22	-11	-50%	11					
TRAFFIC STOP	363	-208	-57%	155					
ANIMAL COMPLAINT	5	-3	-60%	2					
SUBJECT STOP	37	-30	-81%	7					
CRIMINAL MISCHIEF	8	-7	-88%	1					
WARRANT SERVICE	8	-7	-88%	1					
BURGLARY	1	-1	-100%	0					
DISTURBANCE	1	-1	-100%	0					
FRAUD	2	-2	-100%	0					
JUVENILE RELATED	3	-3	-100%	0					
MISSING PERSON	2	-2	-100%	0					
NOISE COMPLAINT	1	-1	-100%	0					
THEFT	2	-2	-100%	0					
THREAT/HARASSMENT	4	-4	-100%	0					
BEHAVIORAL HEALTH INCIDENT	0	1	NC	1					
FIRE SERVICES	0	1	NC	1					
RECOVERED STOLEN VEHICLE	0	1	NC	1					
SUICIDE THREAT / ATTEMPT	0	1	NC	1					
UNWANTED / TRESPASS	0	1	NC	1					
WELFARE CHECK	0	3	NC	3					
Grand Total	608	-232	-38%	376					

Increase

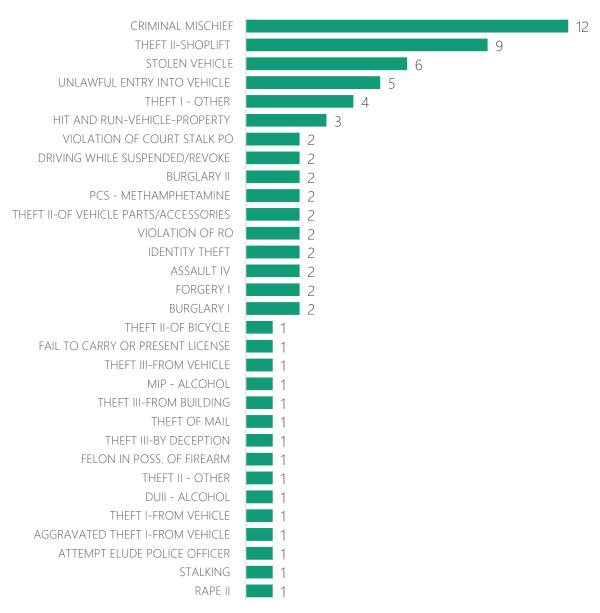
Decrease

NC = Not Calculable. A percentage difference is not calculable when the older value equals 0, as the newer value cannot divide into 0.

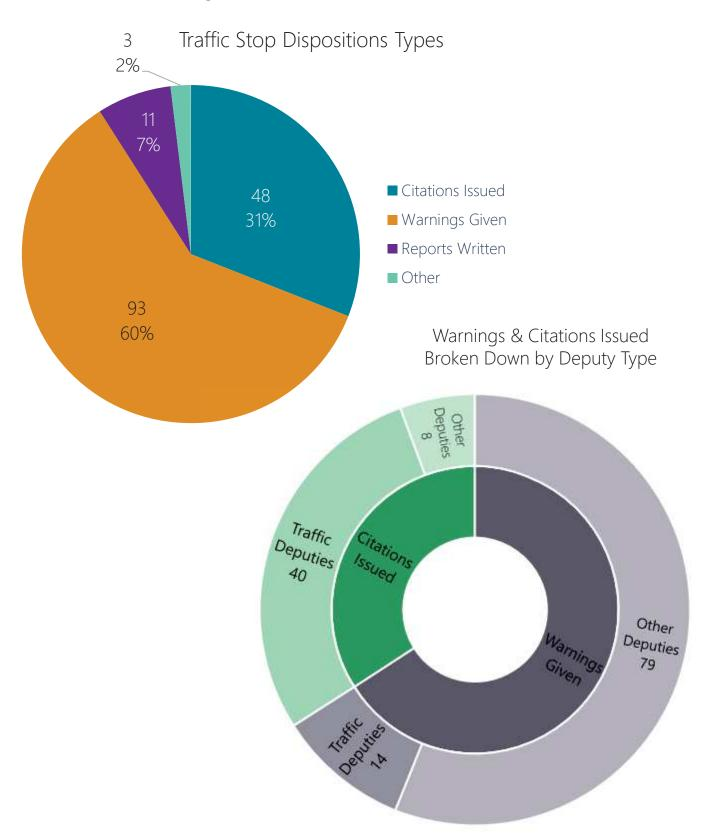
Monthly Reports Written

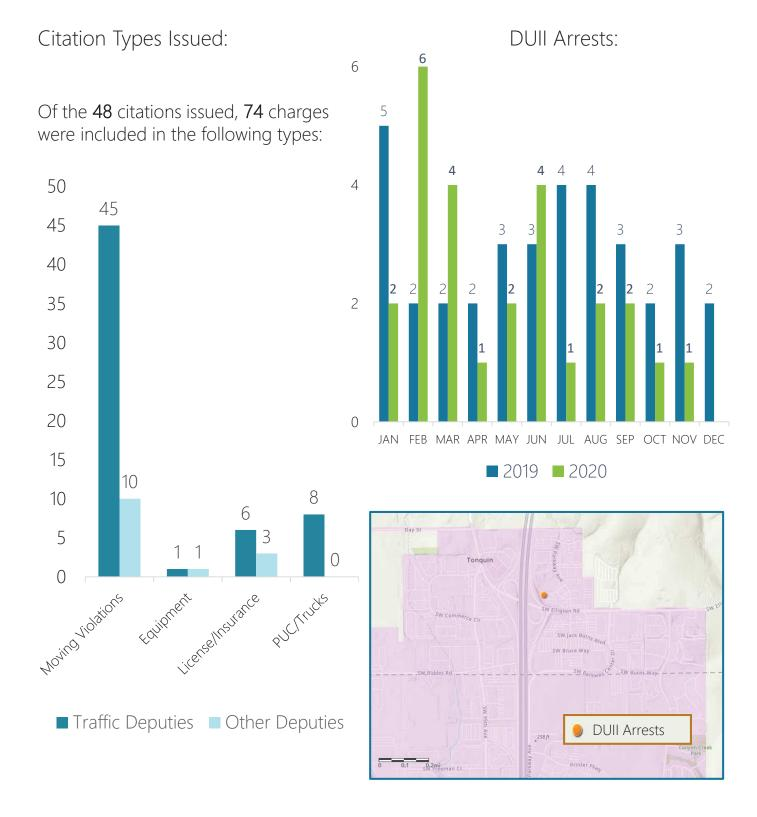


Offense Reports Written Breakdown by Top Charge



In November 2020, 155 traffic stops were made within the city limits, resulting in 48 citations issued, 93 warnings given, and 11 offense/incident reports created. Of the 48 citations issued, 74 charges were included (see next slide).





Map of Traffic Crash Reports

