We had a change in officers serving Wilsonville during March. We welcomed Deputies Isaac Bailey, Matt Campos, and Michael Samerdyke. Deputies Zach Keirsey and Kate Wilson returned to the County, while Deputy Cory Hogg hired on in Washington State. Incidentally, Keirsey will be returning as our School Resource Officer when the 2021-2022 school year rolls around.







After a short pursuit by Wilsonville Police, Michael Woods of Beaverton was arrested on March 19 for stealing a cash register from the Shari's restaurant in Wilsonville. He fled the scene in a Chevy Impala, which he later crashed into a parked car. He bailed from his vehicle on foot, leaving behind the stolen cash register, methamphetamine pipes, and a black cat. Former Wilsonville officer, Deputy Beth Mayer, nicknamed the cat Asher and took him to the VCA Animal Hospital in Clackamas. As of April Fools Day, Woods was still in custody at the Clackamas County Jail,


charged with Theft I, Attempt to Elude, Failure to Perform the





Wilsonville High School played its first football game of the season early in March. Our new School Resource Officer, Deputy Zach Keirsey, was able to attend. He will officially hold the position when the 2021-2022 school year begins.





It was 1980-something

This picture surfaced in time for a Throwback Thursday during March. There's some debate on the picture's location, but we do know pictured is former Lieutenant Barbara Waggoner, then deputy, with former City Manager, Pete Wall.

WILSONVILLE MONTHLY ACTIVITY REPORT March 2021

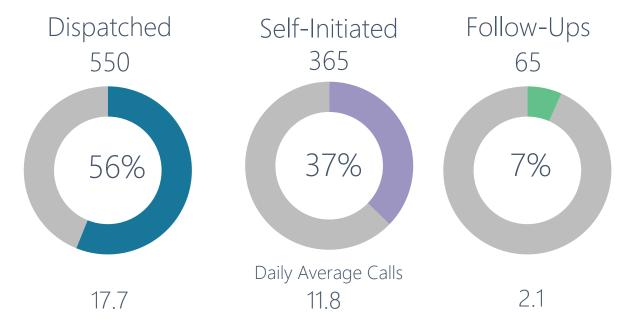


CITY OF WILSONVILLE POLICE DEPARTMENT 30000 SW Town Center Loop Wilsonville, OR 97070

In Partnership with

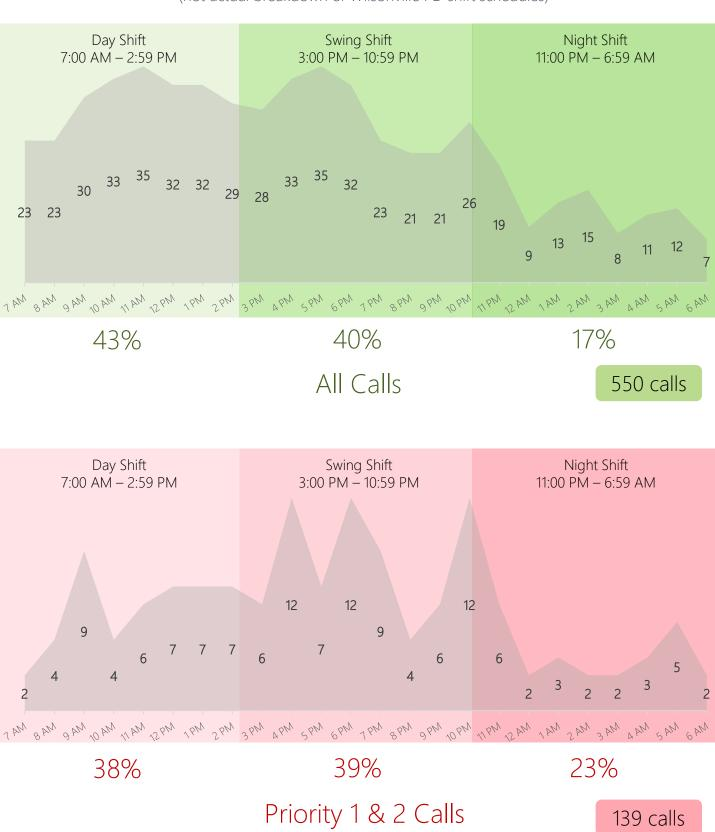




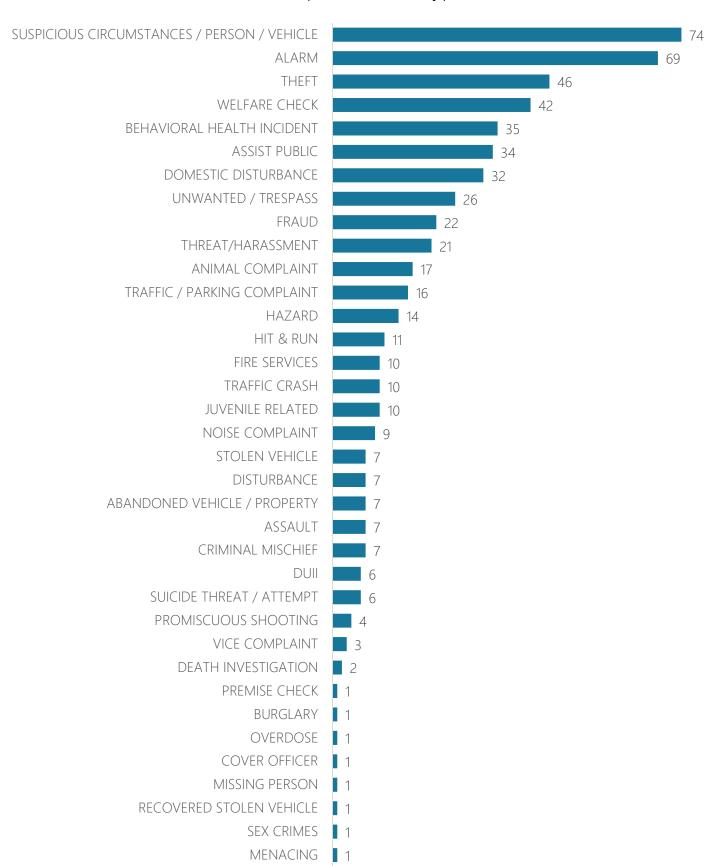


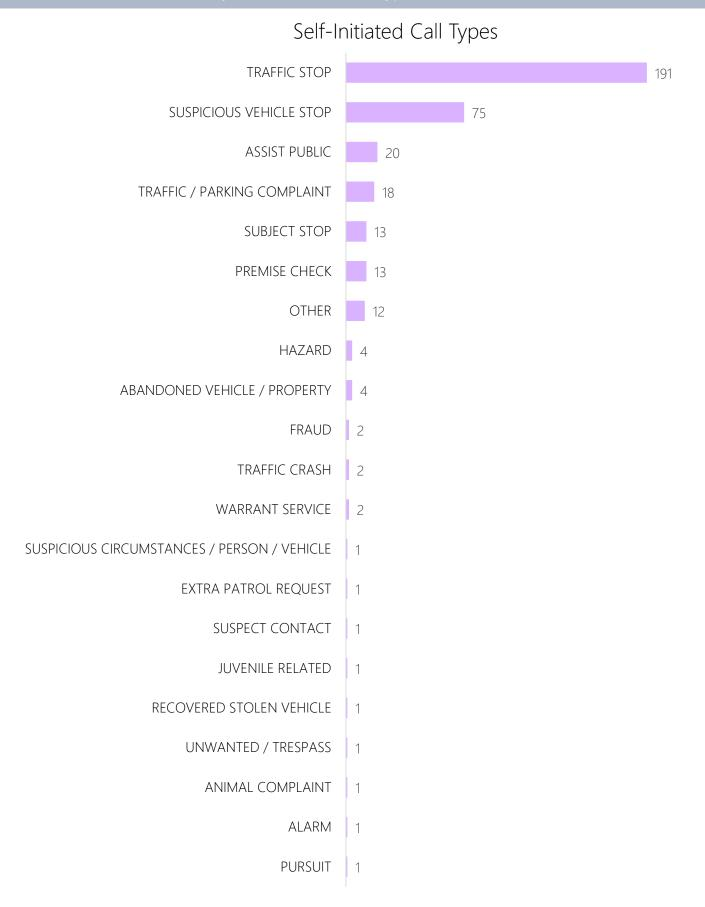
Median Hold & Response Times for Dispatched Calls										
Duration Type	All Calls	Priority 1 & 2 Calls								
Hold Duration (Input to Dispatch)	3:39	2:26								
Response Duration (Dispatch to Arrival)	5:48	5:32								

Dispatched Calls for Service Breakdown by Hour of Day & Shift Time Groupings (not actual breakdown of Wilsonville PD shift schedules)



Dispatched Call Types





Dispatched Call Types	2020									2021	Rolling		
Dispatched Call Types		May	Jun	Jul	Aug	Sep	Oct	Nov	Dec	Jan	Feb	Mar	Monthly
ABANDONED VEHICLE / PROPERTY	Apr 17	11	18	14	20	16	10	10	6	7	7	10	Average 12.2
ALARM (3rd)	40	0	45	53	49	48	55	60	38	48	69	49	46.2
ANIMAL COMPLAINT	6	0	18	26	26	11	18	10	18	13	17	21	15.3
ARSON	0	0	0	0	0	1	0	0	0	0	0	0	0.1
ASSAULT	4	0	4	4	7	1	4	2	2	4	7	3	3.5
ASSIST PUBLIC (5th)	28	9	43	62	35	39	44	30	28	31	34	24	33.9
BEHAVIORAL HEALTH INCIDENT	8	0	16	25	11	24	20	27	26	16	35	37	20.4
BURGLARY	1	0	5	3	10	3	10	3	8	3	1	3	4.2
COVER OFFICER	0	1	1	4	4	0	0	1	1	0	1	2	1.3
CRIMINAL MISCHIEF	10	16	21	13	22	18	12	14	16	7	7	6	13.5
DEATH INVESTIGATION	0	3	4	2	4	1	1	4	3	3	2	3	2.5
DISTURBANCE	11	7	6	13	11	8	8	6	7	7	7	4	7.9
DOMESTIC DISTURBANCE	21	31	35	23	27	17	32	22	25	35	32	33	27.8
DOINESTIC DISTORBANCE	3	4	1	4	7	2	5	12	6	4	6	3	4.8
EXTRA PATROL REQUEST	1	0	0	0	5	3	1	3	0	1	0	1	1.3
FIRE SERVICES	2	0	7	5	7	2	10	9	7	3	10	7	5.8
FRAUD	22	19	19	31	29	18	10	18	25	16	22	23	21.0
HAZARD	5	4	3	5	6	5	10	7	9	4	14	5	6.4
HIT & RUN	13	12	9	15	17	9	11	3	12	19	11	9	11.7
JUVENILE RELATED	17	14	24	22	14	12	16	13	18	10	10	10	15.0
LITTERING	0	1	1	3	0	2	0	0	0	1	0	0	0.7
MARINE PATROL	1	0	0	0	1	0	0	0	0	0	0	0	0.7
MENACING	1	0	0	0	1	2	3	0	0	0	1	3	0.2
MINOR IN POSSESSION	1	1	1	1	1	0	1	2	0	0	0	0	0.9
MISSING PERSON	5	5	6	1	4	3	2	3	6	7	1	5	4.0
NOISE COMPLAINT	16	20	21	16	15	13	12	7	3	15	9	6	12.8
OTHER	5	2	2	4	0	0	0	0	2	0	0	1	1.3
OVERDOSE	0	0	2	1	0	1	0	0	1	2	1	4	1.0
PREMISE CHECK		1	0	0	0	0	0	0	0	0	1	0	0.4
PROMISCUOUS SHOOTING	3	1	0	0	3	0	1	1	0	1	4	0	1.2
PROWIER PROWLER	0	1	1	1	0	0	2	0	0	0	0	0	0.4
PURSUIT	1	0	0	0	0	0	0	0	0	0	0	0	0.4
RECOVERED STOLEN VEHICLE	2	5	3	2	1	1	1	2	1	3	1	0	1.8
ROBBERY	0	1	1	1	0	1	2	0	0	1	0	0	0.6
SEX CRIMES	-	1	0	4	3	1	4	2	4	0	1	1	2.0
SHOOTING		0	0	0	1	0	0	0	1	0	0	0	0.2
STOLEN VEHICLE		17	8	11	10	11	6	7	7	8	7	7	9.0
SUBJECT STOP	0	1	0	0	0	0	0	0	0	0	0	0	0.1
SUICIDE THREAT / ATTEMPT		8	10	11	14	13	9	13	9	13	6	8	10.7
SUSPECT CONTACT	3	4	3	1	0	1	1	2	0	0	0	0	1.3
SUSPICIOUS CIRCUMSTANCES / PERSON / VEHICLE (1st)		95	87	107	82	106	85	70	77	68	74	78	82.2
THEFT (2nd)		66	51	64	48	57	49	39	47	46	46	37	52.1
THREAT/HARASSMENT		22	32	23	21	20	18	23	20	16	21	20	22.1
TRAFFIC / PARKING COMPLAINT	25	19	18	26	22	15	21	27	18	19	16	30	21.3
TRAFFIC CRASH		8	13	15	14	8	12	15	17	9	10	14	11.8
TRAFFIC STOP	0	0	0	1	0	0	0	0	0	0	0	0	0.1
UNWANTED / TRESPASS		22	23	27	24	19	13	25	27	23	26	30	23.3
VICE COMPLAINT		2	7	4	0	5	5	3	4	0	3	5	3.3
VIOL. RESTRAINING ORDER		6	2	6	7	6	8	4	5	1	0	3	4.4
WARRANT SERVICE		2	0	1	0	2	0	1	0	1	0	0	0.6
WELFARE CHECK (4th)		40	40	58	50	20	37	27	22	28	42	45	36.4
Grand Total													561.1
Grand Total	322	402	UII	7 13	033	545	203	321	520	433	302	220	501.1

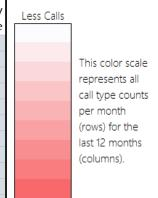
This color scale represents all call type counts per month (rows) for the last 12 months (columns).

More Calls

*Top 5 dispatched call types in last 12 months in red

Self-Initiated Call Types	2020 Des									202	Rolling Monthly		
	Apr	May	Jun	Jul	Aug	Sep	Oct	Nov	Dec	Jan	Feb	Mar	Average
ABANDONED VEHICLE / PROPERTY	7	1	1	4	5	7	5	9	6	2	5	4	4.7
ALARM	0	0	0	0	0	0	1	0	0	2	0	1	0.3
ANIMAL COMPLAINT	5	0	4	4	3	4	2	2	2	1	3	1	2.6
ASSAULT	0	0	0	0	0	0	0	0	0	1	0	0	0.1
ASSIST PUBLIC (4th)	22	8	26	19	33	28	21	24	22	21	16	20	21.7
BEHAVIORAL HEALTH INCIDENT	0	0	0	0	0	0	1	1	0	0	2	0	0.3
BURGLARY	0	0	0	0	0	0	0	0	0	1	0	0	0.1
CRIMINAL MISCHIEF	0	1	0	1	1	4	0	1	0	0	0	0	0.7
DEATH INVESTIGATION	0	0	0	0	0	0	1	0	0	0	0	0	0.1
DISTURBANCE	0	0	0	0	0	0	1	0	1	0	0	0	0.2
DOMESTIC DISTURBANCE	0	0	0	0	0	0	0	0	1	1	1	0	0.3
DUII	0	0	0	0	1	0	0	0	0	0	0	0	0.1
EXTRA PATROL REQUEST	3	4	2	3	3	0	0	7	0	1	1	1	2.1
FIRE SERVICES	1	0	0	0	0	0	0	1	0	1	0	0	0.3
FRAUD	0	0	2	2	3	3	1	0	0	2	2	2	1.4
HAZARD	1	0	1	3	3	4	1	5	2	4	19	4	3.9
HIT & RUN	1	0	0	0	0	1	0	0	0	0	0	0	0.2
JUVENILE RELATED	0	0	0	0	1	4	0	0	0	1	0	1	0.6
K9 REQUEST	0	1	0	1	1	0	0	0	0	2	1	0	0.5
MISSING PERSON	0	0	0	0	0	1	1	0	0	0	0	0	0.2
NOISE COMPLAINT	0	0	0	1	0	0	0	0	0	0	1	0	0.2
OTHER		2	5	1	2	8	2	6	2	4	2	12	4.3
PREMISE CHECK (3rd)	88	55	99	98	38	34	26	33	51	47	12	13	49.5
PURSUIT	1	0	0	0	1	0	0	0	0	1	0	1	0.3
RECOVERED STOLEN VEHICLE	4	2	0	1	0	1	0	1	3	1	0	1	1.2
SEX CRIMES	_	0	1	0	1	0	0	0	1	0	0	0	0.3
STOLEN VEHICLE	0	1	1	0	0	1	0	0	1	0	0	0	0.3
SUBJECT STOP (5th)		22	34	28	29	22	22	7	14	20	12	13	20.2
SUICIDE THREAT / ATTEMPT	_	1	0	0	0	0	0	1	0	0	0	0	0.2
SUSPECT CONTACT		1	3	4	4	1	0	3	0	3	1	1	2.2
SUSPICIOUS CIRCUMSTANCES / PERSON / VEHICLE SUSPICIOUS VEHICLE STOP (2nd)	18	21	10	19	13	8	6	6	4	7	5	1	9.8 75.7
SUSPICIOUS VEHICLE STOP (211d)	00	51	58	103	78	75	94	96	83	84	51	75	1.3
THREAT/HARASSMENT	2	2	3	2	1	2	1	0	1	1	1	0	0.3
TRAFFIC / PARKING COMPLAINT		0	0	0	0	0	1	0	1	0	0	0	10.9
TRAFFIC / FARRING COMPLAINT	_	11	9	10	15	16	10	11	6	10	7	18	
TRAFFIC CRASH TRAFFIC STOP (1st)	-	102	1	2	100	1	1 1 1 1 1	2	2	0	147	2	1.1 155.8
UNWANTED / TRESPASS		183	122	188	199	146	154	155	152	184	143	191 1	0.5
VICE COMPLAINT	_	0	0	0	0	0	0	1	0	0	0	0	0.3
VIOL. RESTRAINING ORDER		0	0	0	1	0	1	0	0	0	0	0	0.2
WARRANT SERVICE	_	0	3	1	1	0	1	0	0	0	0	2	0.1
WELFARE CHECK	<u> </u>	1	3	1	0	0	1	3	0	1	2	0	1.0
Grand Total	_		389					376				365	376.1

*Top 5 dispatched call types in last 12 months in red



More Calls

Dispatched Call Types

Dispatched Call Type	March							
, , , , , , , , , , , , , , , , , , , ,	2020	# Diff.	% Diff.	2021				
TRAFFIC / PARKING COMPLAINT	9	21	233%	30				
DEATH INVESTIGATION	1	2	200%	3				
VIOL. RESTRAINING ORDER	1	2	200%	3				
UNWANTED / TRESPASS	13	17	131%	30				
BEHAVIORAL HEALTH INCIDENT	18	19	106%	37				
WELFARE CHECK	24	21	88%	45				
HAZARD	3	2	67%	5				
FRAUD	16	7	44%	23				
SUSPICIOUS CIRCUMSTANCES / PERSON / VEHICLE	55	23	42%	78				
TRAFFIC CRASH	11	3	27%	14				
VICE COMPLAINT	4	1	25%	5				
CRIMINAL MISCHIEF	5	1	20%	6				
DOMESTIC DISTURBANCE	32	1	3%	33				
THEFT	36	1	3%	37				
DUII	3	0	No change	3				
OTHER	1	0	No change	1				
SUICIDE THREAT / ATTEMPT	8	0	No change	8				
THREAT / HARASSMENT	20	0	No change	20				
ANIMAL COMPLAINT	22	-1	-5%	21				
ALARM	52	-3	-6%	49				
ABANDONED VEHICLE / PROPERTY	11	-1	-9%	10				
HIT & RUN	10	-1	-10%	9				
FIRE SERVICES	8	-1	-13%	7				
MISSING PERSON	6	-1	-17%	5				
STOLEN VEHICLE	9	-2	-22%	7				
ASSAULT	4	-1	-25%	3				
ASSIST PUBLIC	36	-12	-33%	24				
DISTURBANCE	8	-4	-50%	4				
SEX CRIMES	2	-1	-50%	1				
JUVENILE RELATED	23	-13	-57%	10				
BURGLARY	7	-4	-57%	3				
NOISE COMPLAINT	17	-11	-65%	6				
MINOR IN POSSESSION	4	-4	-100%	0				
Promiscuous shooting	2	-2	-100%	0				
PROWLER	2	-2	-100%	0				
RECOVERED STOLEN VEHICLE	2	-2	-100%	0				
WARRANT SERVICE	1	-1	-100%	0				
COVER OFFICER	0	2	NC	2				
EXTRA PATROL REQUEST	0	1	NC	1				
MENACING	0	3	NC	3				
OVERDOSE	0	4	NC	4				
Grand Total	486	64	13%	550				

Increase

Decrease

NC = Not Calculable. A percentage difference is not calculable when the older value equals 0, as the newer value cannot divide into 0.

Self-Initiated Call Types

Self-Initiated Call Type		March							
		# Diff.	# Diff. % Diff.						
OTHER	4	8	200%	2021 12					
FRAUD	1	1	100%	2					
TRAFFIC CRASH	1	1	100%	2					
TRAFFIC / PARKING COMPLAINT	10	8	80%	18					
SUSPICIOUS VEHICLE STOP	52	23	44%	75					
HAZARD	3	1	33%	4					
ASSIST PUBLIC	16	4	25%	20					
TRAFFIC STOP	161	30	19%	191					
SUBJECT STOP	12	1	8%	13					
RECOVERED STOLEN VEHICLE	1	0	No change	1					
ABANDONED VEHICLE / PROPERTY	5	-1	-20%	4					
WARRANT SERVICE	3	-1	-33%	2					
ANIMAL COMPLAINT	2	-1	-50%	1					
JUVENILE RELATED	2	-1	-50%	1					
suspect contact	5	-4	-80%	1					
SUSPICIOUS CIRCUMSTANCES / PERSON / VEHICLE		-4	-80%	1					
PREMISE CHECK		-70	-84%	13					
DUII	1	-1	-100%	0					
HIT & RUN	2	-2	-100%	0					
K9 REQUEST	1	-1	-100%	0					
SEX CRIMES	3	-3	-100%	0					
THEFT	1	-1	-100%	0					
THREAT/HARASSMENT		-2	-100%	0					
WELFARE CHECK	2	-2	-100%	0					
ALARM	0	1	NC	1					
EXTRA PATROL REQUEST		1	NC	1					
PURSUIT		1	NC	1					
UNWANTED / TRESPASS	0	1	NC	1					
Grand Total	378	-13	-3%	365					

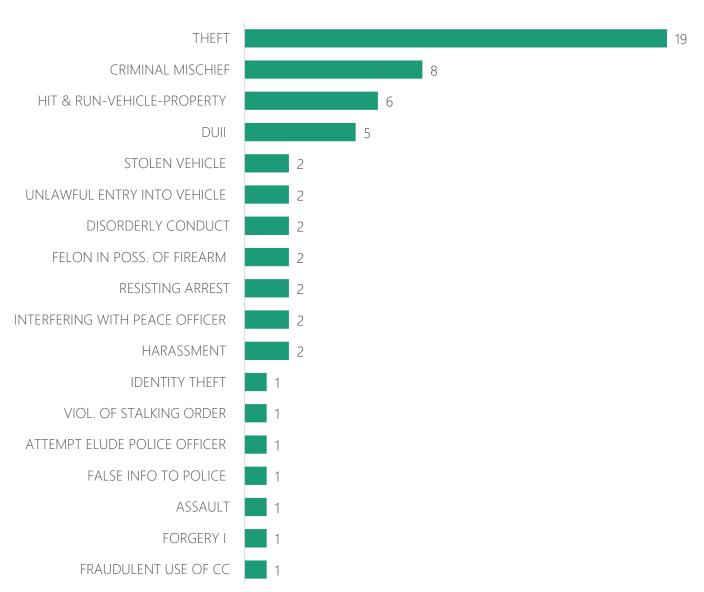
NC = Not Calculable. A percentage difference is not calculable when the older value equals 0, as the newer value cannot divide into 0.

Increase

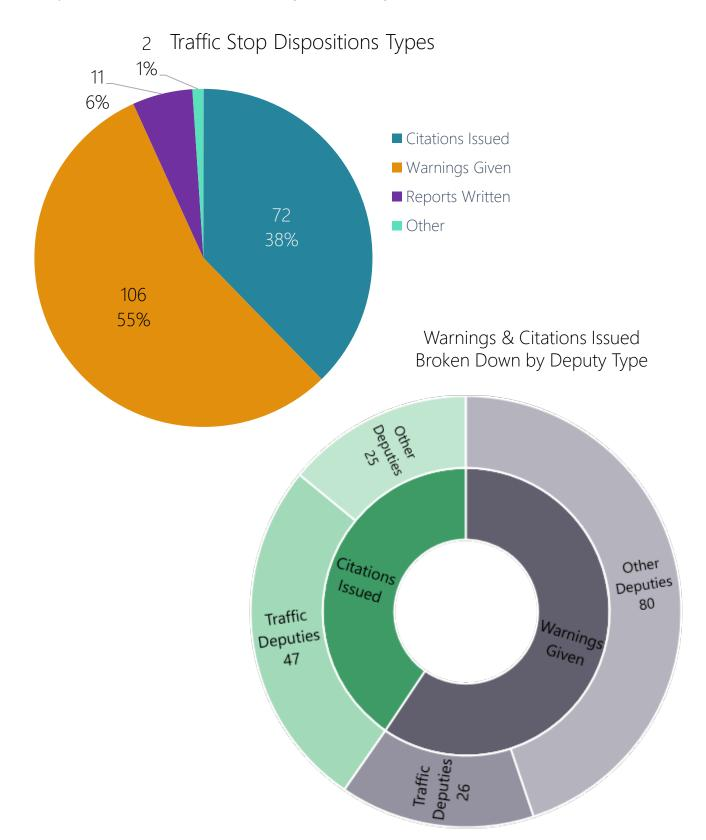
Decrease



Offense Reports Written Breakdown by Top Charge



In March 2021, 191 traffic stops were made within the city limits, resulting in 72 citations issued, 106 warnings given, and 11 offense/incident reports created. Of the 72 citations issued, 103 violations were included (see next slide).

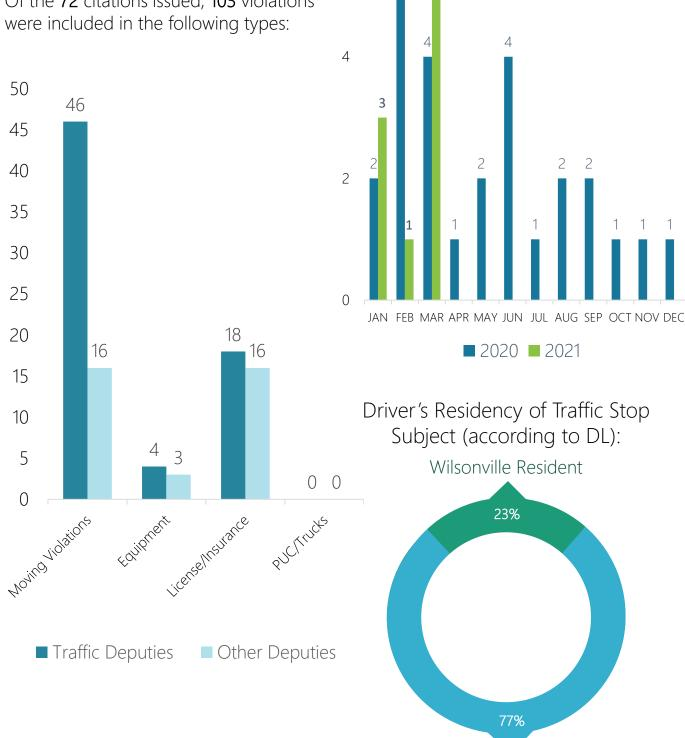


DUII Arrests:

Non-Resident

Citation Types Issued:

Of the 72 citations issued, 103 violations



6

5

Map of Traffic Crash Reports

