**MONTHLY NEWS** 

### City of Wilsonville Police

volume 3 | issue 8 | published september 9, 2020 |  $August\ 2020$ 

During mid-August, Wilsonville Police responded to a burglary. Subjects had broken into a Charbonneau residence and stolen numerous firearms and ammunition. At the time of the report, there were several persons of interest.

Within two weeks, an officer on patrol, familiar with the case, responded to an unrelated theft. He recognized the suspect in that theft as a person potentially related to the Charbonneau burglary. Detectives responded and the suspect provided limited information about the location of the stolen firearms.

A second officer on patrol that day, in an unrelated event, ended up having contact with another person of interest in the burglary. This person provided more specific information regarding the whereabouts of the stolen firearms. Equipped with the information garnered, detectives responded to a location in Tualatin and recovered all but two of the missing firearms. The recovered property is being processed and two suspects connected to the burglary have been arrested.

An investigation into the matter is ongoing. Anyone with information is encouraged to contact our tip line—case # 20-016986.







It's always a good feeling when we're able to recover stolen property, especially when it's as precious as these four bloodhounds. Early in August, unidentified subjects burglarized Critter Cabana in the middle of the night by breaking glass in the front door and entering. The burglars stole these pups, who were later listed for sale online. Luckily, we were able to recover and return them to the business.

Our investigation into the matter is open. Anyone with information is encouraged to contact our tip line—case # 20-016846.

Pictured here are Staff from Critter Cabana, the puppies, and Wilsonville Police Officers, deputies Justin Smith and Michael Thran.



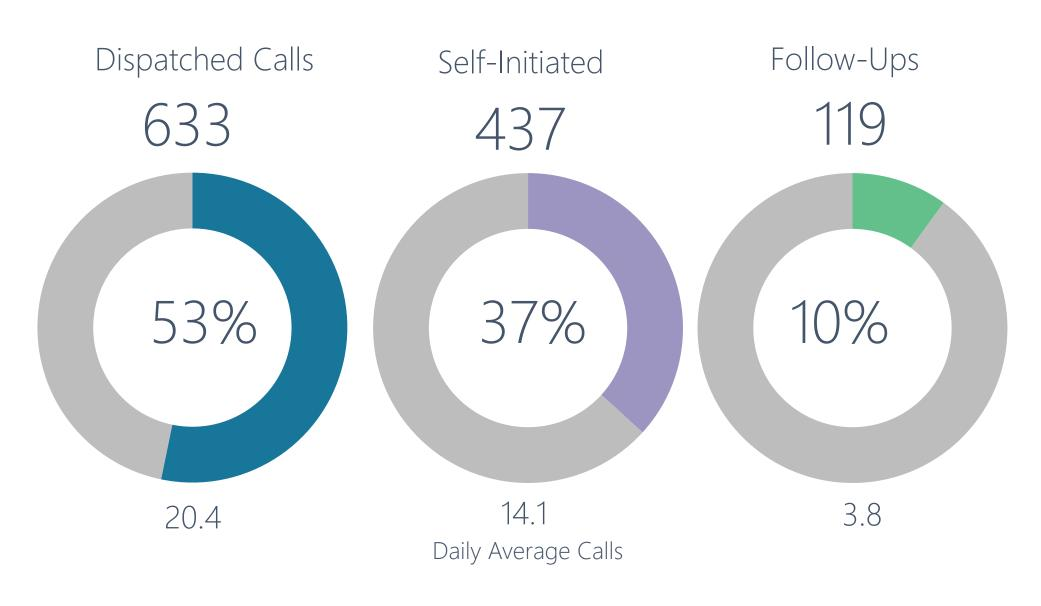
TIP LINE: 503-723-4949

# WILSONVILLE MONTHLY ACTIVITY REPORT August 2020



CITY OF WILSONVILLE POLICE DEPARTMENT 30000 SW Town Center Loop Wilsonville, OR 97070 In Partnership with

Clackamas County
Sheriff's Office



	Call Totals by Month
1,500	1,296
1,200	1,125 1,104 1,189
900	963 922
600	
300	
0	
	JAN FEB MAR APR MAY JUN JUL AUG SEP OCTNOV DEC
	2019 faded, <b>2020 solid</b>
	A 1 1° ( ° 1 1

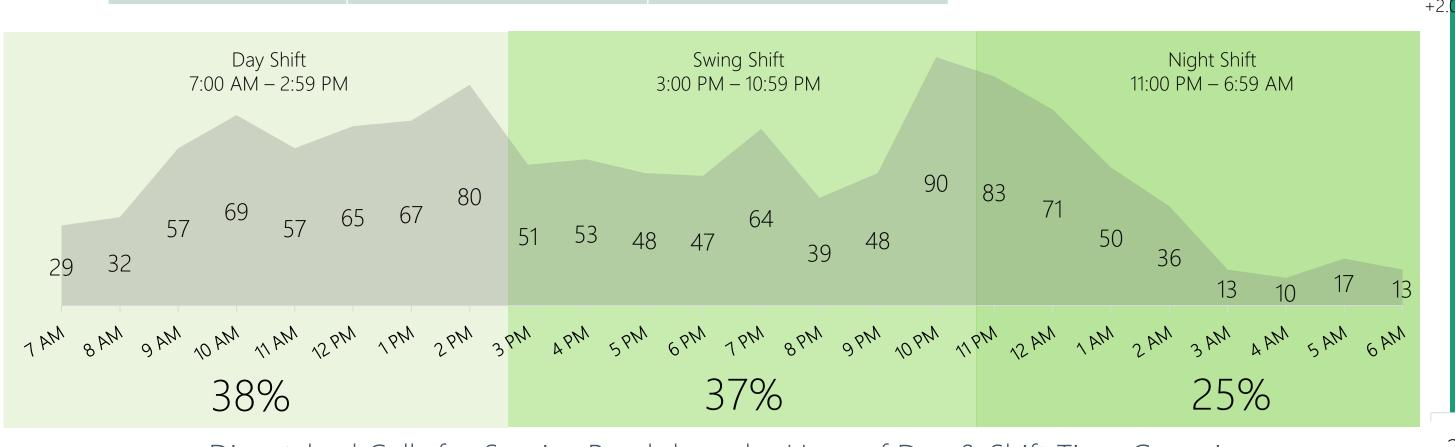
Median Hold	Median Hold & Response Times for Dispatched Calls													
Duration Type	All Calls	Priority 1 & 2 Calls												
Hold Duration (Input to Dispatch)	1:07	:55												
Response Duration (Dispatch to Arrival)	3:48	4:12												

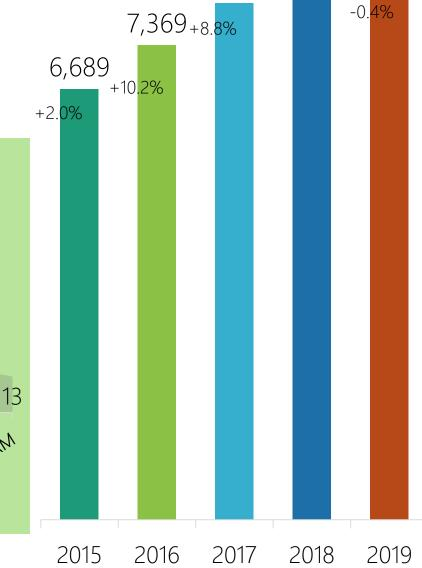


8,021 +6.9

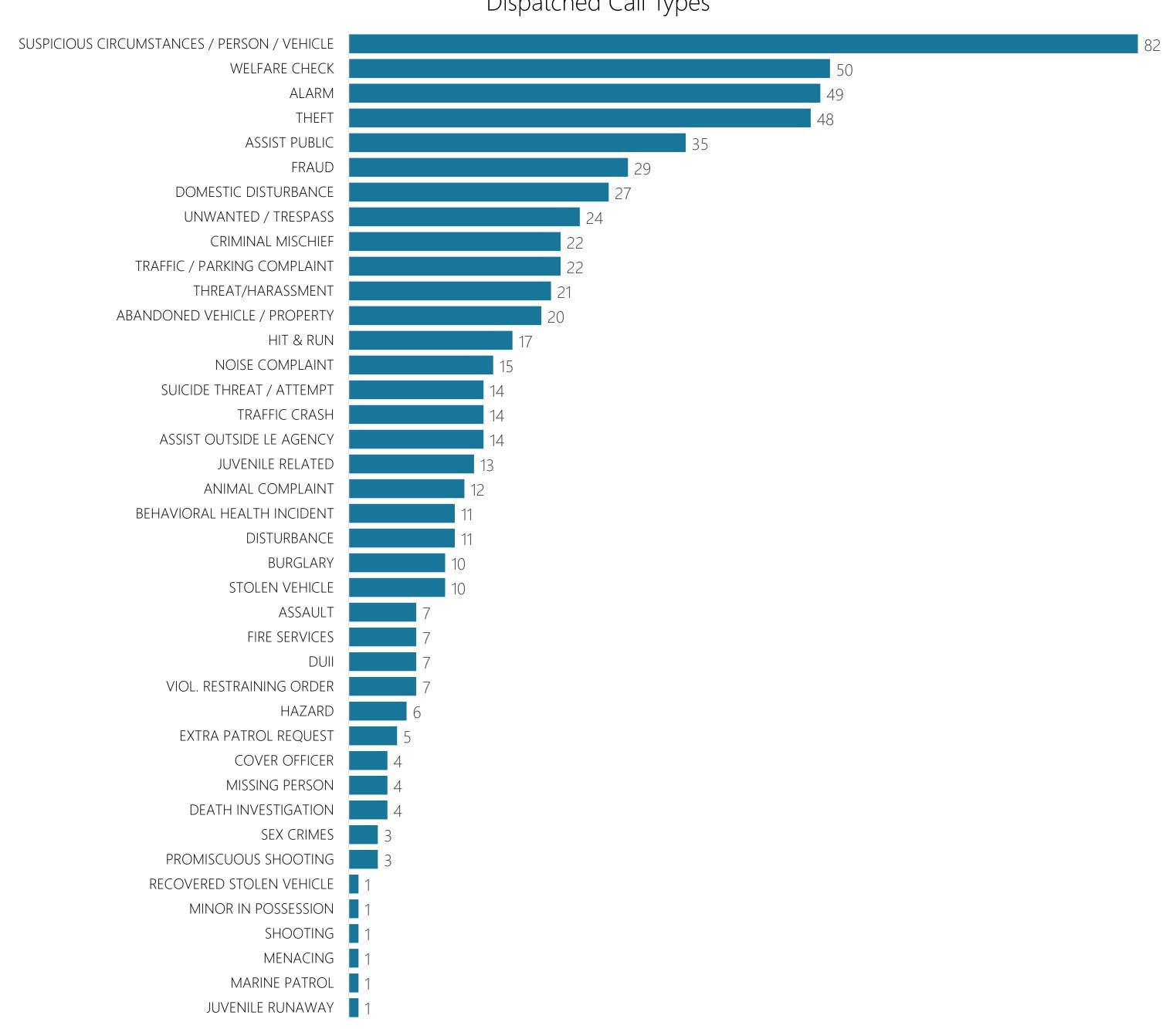
8,571

8,226

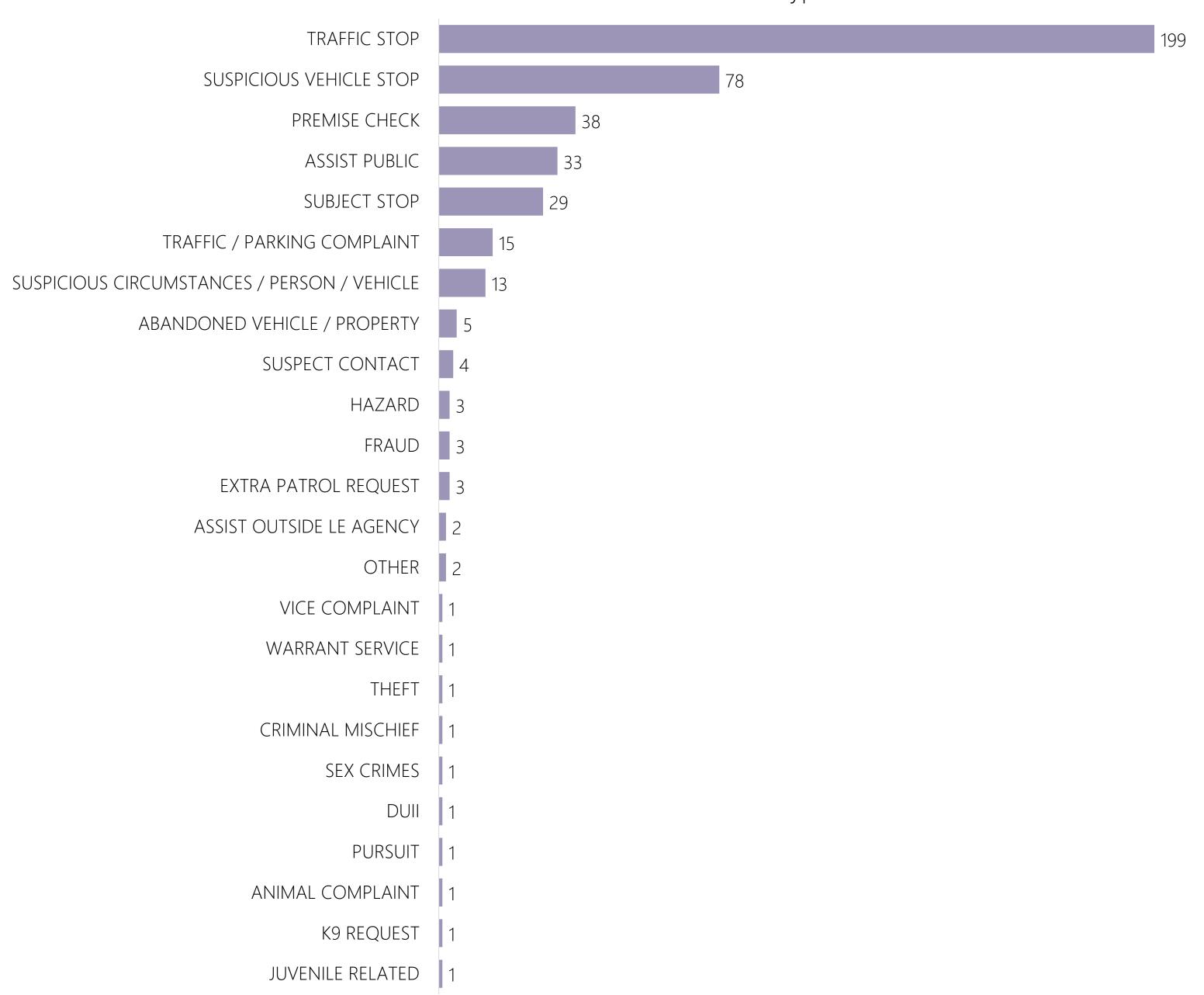




#### Dispatched Call Types



#### Self-Initiated Call Types



DISPATCHED CALL TYPE	Jan	Feb	Mar	Apr	Мау	Jun	Jul	Aug	Sep Oct	Nov	Dec 2020 Monthly Trend Line
ABANDONED VEHICLE / PROPERTY	14	10	11	17	11	18	14	20			
ALARM	38	48	52	40	0	47	53	49			
ANIMAL COMPLAINT	3	4	4	3	0	12	18	12			
ASSAULT	6	5	4	4	0	4	4	7			
ASSIST OUTSIDE LE AGENCY	8	3	18	3	0	6	8	14			
ASSIST PUBLIC	24	32	36	28	9	43	62	35			
BEHAVIORAL HEALTH INCIDENT	7	24	18	8	0	16	25	11			
BURGLARY	8	7	7	1	0	5	3	10			
COVER OFFICER	6	1	0	0	1	1	4	4			
CRIMINAL MISCHIEF	7	7	5	10	16	21	13	22			
DEATH INVESTIGATION	0	4	1	0	3	4	2	4			
DUII	6	10	3	3	5	1	4	7			
EXTRA PATROL REQUEST	2	1	0	1	0	0	0	5			
FIRE SERVICES	6	7	8	3	0	7	5	7			
FRAUD	16	19	16	21	19	18	29	29			
HAZARD	3	7	3	6	4	4	7	6			
HIT & RUN	8	11	10	13	12	9	15	17			
JUVENILE RELATED	18	17	15	13	12	16	12	13			
JUVENILE RUNAWAY	0	0	8	4	3	8	10	1			
LITTERING	1	3	0	0	1	1	3	0			
MARINE PATROL	0	1	0	1	0	0	0	1			
MENACING	1	0	0	1	0	0	0	1			
MINOR IN POSSESSION	6	2	4	1	1	1	1	1			
MISSING PERSON	5	5	6	5	5	6	1	4			
NOISE COMPLAINT	10	9	17	16	20	21	16	15			
OTHER	0	2	1	5	2	2	4	0			~~~
OVERDOSE	1	0	0	0	0	2	1	0			

DISPATCHED CALL TYPE	Jan	Feb	Mar	Apr	Мау	Jun	Jul	Aug	Sep	Oct	Nov	Dec	2020 Monthly Trend Line
PREMISE CHECK	1	1	0	4	1	0	0	0					
PROMISCUOUS SHOOTING	1	0	2	3	1	0	0	3					
PROWLER	0	1	2	0	1	1	1	0					
PURSUIT	0	0	0	1	0	0	0	0					
RECOVERED STOLEN VEHICLE	1	1	2	2	5	3	2	1					
SEX CRIMES	4	0	2	3	1	0	4	3					\\\\\\\\\\\\\\\\\\\\\\\\\\\\\\\\\\\\\\
SHOOTING	0	0	0	0	0	0	0	1					
STOLEN VEHICLE	1	8	9	9	17	8	11	10					
SUBJECT STOP	0	0	0	0	1	0	0	0					
SUICIDE THREAT / ATTEMPT	3	16	8	14	8	10	11	14					\\\\\\\\\\\\\\\\\\\\\\\\\\\\\\\\\\\\\\
SUSPECT CONTACT	1	0	0	3	4	3	1	0					
SUSPICIOUS CIRCUMSTANCES / PERSON / VEHICLE	71	69	55	57	95	87	107	82					
SUSPICIOUS VEHICLE STOP	2	0	0	0	0	0	0	0					
THEFT	47	40	36	75	66	51	64	48					\ \
THREAT/HARASSMENT	15	19	20	29	22	33	23	21					
TRAFFIC / PARKING COMPLAINT	13	11	9	25	19	18	26	22					
TRAFFIC CRASH	11	13	11	6	8	13	15	14					
TRAFFIC STOP	1	0	0	0	0	0	1	0					
UNWANTED / TRESPASS	19	17	13	20	22	23	27	24					_
VICE COMPLAINT	3	7	4	1	2	7	4	0					
VIOL. RESTRAINING ORDER	1	1	1	5	6	2	6	7					
WARRANT SERVICE	2	1	1	0	2	0	1	0					<u></u>
WELFARE CHECK	32	26	24	28	40	40	58	50					
DISTURBANCE	11	7	8	11	7	6	13	11					
DOMESTIC DISTURBANCE	16	19	32	21	31	36	23	27					
ROBBERY	0	0	0	0	1	1	1	0					
Grand Total	460	496	486	524	484	615	713	633					

SELF-INITIATED CALL TYPE	Jan	Feb	Mar	Apr	May	Jun	Jul	Aug	Sep	Oct	Nov	Dec	2020 Monthly Trend Line
ABANDONED VEHICLE / PROPERTY	1	8	5	7	1	1	4	5					
ALARM	1	0	0	0	0	0	0	0					
ANIMAL COMPLAINT	0	1	0	2	0	0	1	1					
ASSAULT	1	0	0	0	0	0	0	0					
ASSIST OUTSIDE LE AGENCY	7	1	2	3	0	4	3	2					
ASSIST PUBLIC	22	17	16	22	8	26	19	33					
CRIMINAL MISCHIEF	6	2	0	0	1	0	1	1					
DUII	0	0	1	0	0	0	0	1					
EXTRA PATROL REQUEST	15	9	0	3	4	2	3	3					
FIRE SERVICES	1	0	0	1	0	0	0	0					
FRAUD	2	2	1	0	0	2	2	3					
HAZARD	2	0	3	1	0	1	3	3					
HIT & RUN	0	1	2	1	0	0	0	0					
JUVENILE RELATED	1	1	2	0	0	0	0	1					
MINOR IN POSSESSION	3	2	0	0	0	0	0	0					
NOISE COMPLAINT	0	0	0	0	0	0	1	0					
OTHER	1	0	4	5	2	5	1	2					
PREMISE CHECK	99	57	83	88	55	99	98	38					
PURSUIT	1	1	0	1	0	0	0	1					

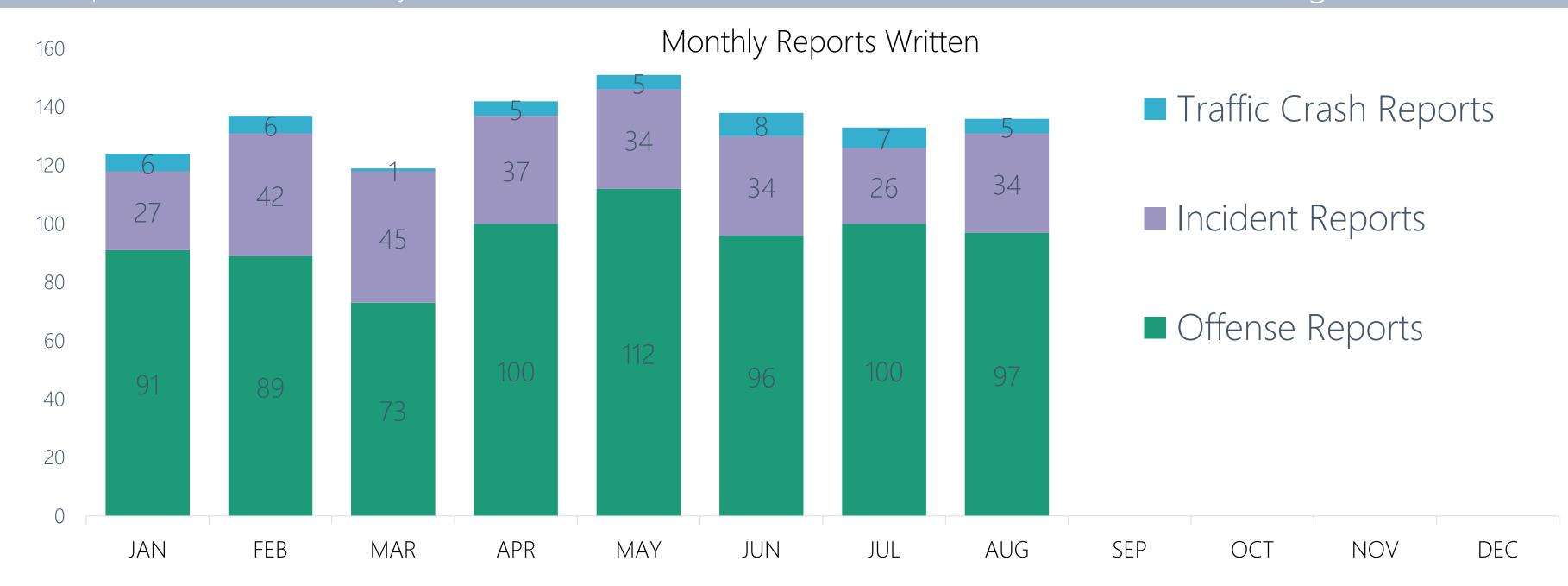
(List part 1 of 2)

SELF-INITIATED CALL TYPE	Jan	Feb	Mar	Apr	May	Jun	Jul	Aug	Sep Oct	Nov Dec	2020 Monthly Trend Line
RECOVERED STOLEN VEHICLE	1	1	1	4	2	0	1				
SEX CRIMES	0	0	3	0	0	1	0				
STOLEN VEHICLE	0	0	0	0	1	1	0				
SUBJECT STOP	30	19	12	19	22	34	28				
SUICIDE THREAT / ATTEMPT	0	0	0	0	1	0	0				
SUSPECT CONTACT	3	4	5	5	1	3	4				
SUSPICIOUS CIRCUMSTANCES / PERSON / VEHICLE	8	4	5	18	21	10	19				
SUSPICIOUS VEHICLE STOP	84	62	52	60	51	58	103				
THEFT	5	2	1	2	2	3	2				
THREAT/HARASSMENT	1	0	2	1	0	0	0				
TRAFFIC / PARKING COMPLAINT	24	17	10	8	11	9	10				
TRAFFIC CRASH	4	3	1	1	1	1	2				
TRAFFIC STOP	402	308	161	53	183	122	188				
UNWANTED / TRESPASS	0	1	0	2	1	1	0				~~~
VICE COMPLAINT	0	0	0	1	0	0	0				
WARRANT SERVICE	9	2	3	1	0	3	1				
WELFARE CHECK	1	2	2	0	1	3	1				
K9 REQUEST	0	0	1	0	1	0	1				
DISTURBANCE	0	1	0	0	0	0	0				
Grand Total	735	528	378	309	370	389	496				

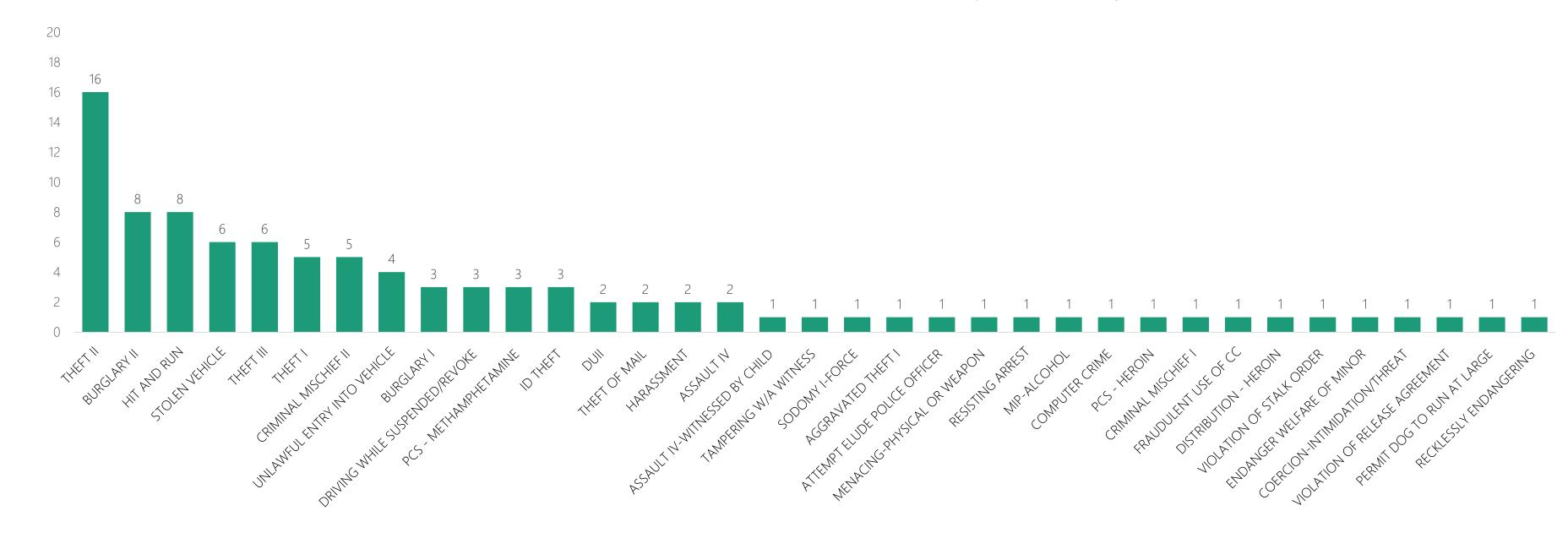
(List part 2 of 2)

SELF-INITIATED CALL TYPE	Jan	Feb	Mar	Apr	May	Jun	Jul	Aug	Sep	Oct	Nov D	ec 2020 Monthly Trend Line
RECOVERED STOLEN VEHICLE	1	1	1	4	2	0	1	0				
SEX CRIMES	0	0	3	0	0	1	0	1				
STOLEN VEHICLE	0	0	0	0	1	1	0	0				
SUBJECT STOP	30	19	12	19	22	34	28	29				
SUICIDE THREAT / ATTEMPT	0	0	0	0	1	0	0	0				
SUSPECT CONTACT	3	4	5	5	1	3	4	4				
SUSPICIOUS CIRCUMSTANCES / PERSON / VEHICLE	8	4	5	18	21	10	19	13				
SUSPICIOUS VEHICLE STOP	84	62	52	60	51	58	103	78				
THEFT	5	2	1	2	2	3	2	1				
THREAT/HARASSMENT	1	0	2	1	0	0	0	0				
TRAFFIC / PARKING COMPLAINT	24	17	10	8	11	9	10	15				
TRAFFIC CRASH	4	3	1	1	1	1	2	0				
TRAFFIC STOP	402	308	161	53	183	122	188	199				
UNWANTED / TRESPASS	0	1	0	2	1	1	0	0				
VICE COMPLAINT	0	0	0	1	0	0	0	1				
WARRANT SERVICE	9	2	3	1	0	3	1	1				
WELFARE CHECK	1	2	2	0	1	3	1	0				
K9 REQUEST	0	0	1	0	1	0	1	1				
DISTURBANCE	0	1	0	0	0	0	0	0				
Grand Total	735	528	378	309	370	389	496	437				

(List part 2 of 2)

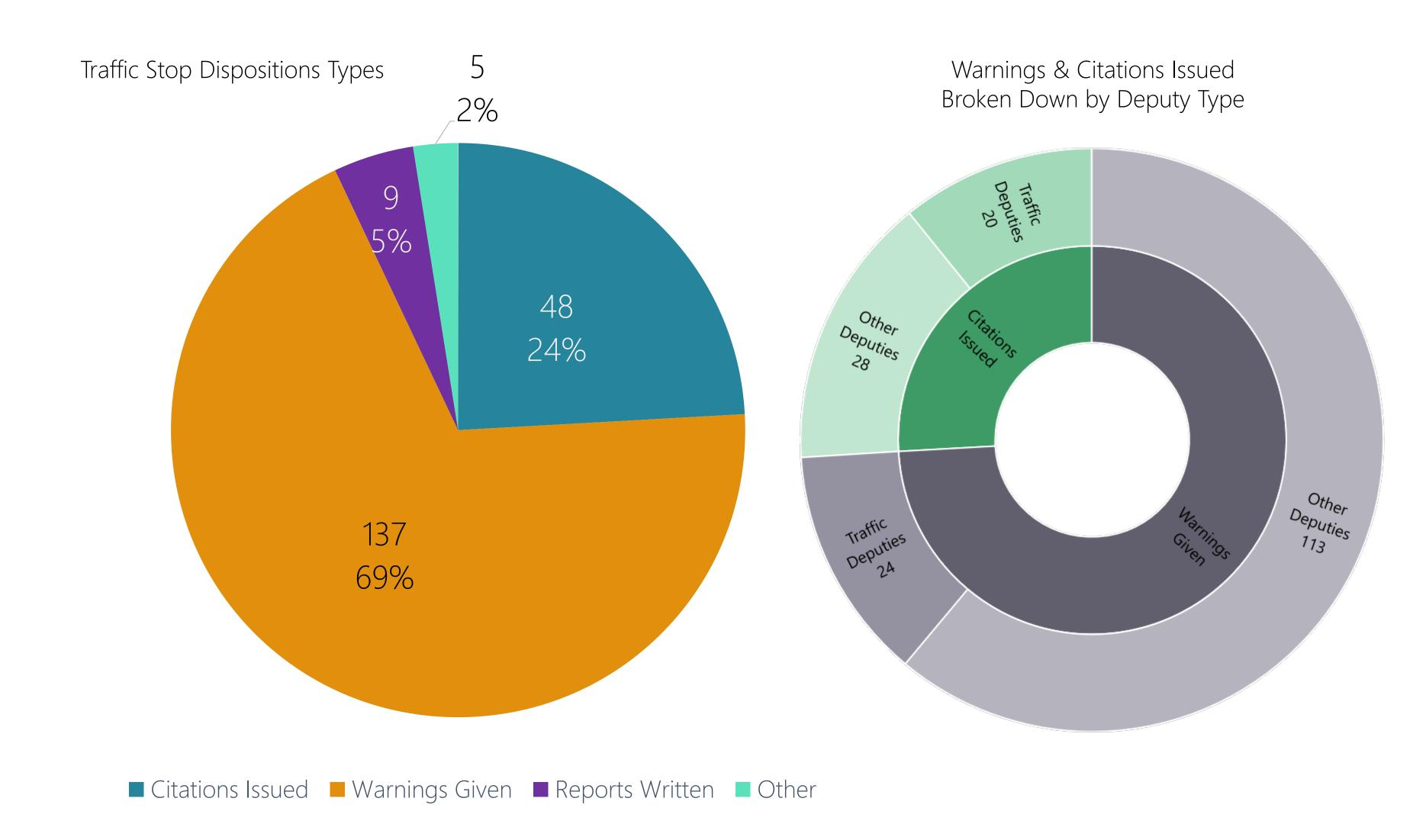


Offense Reports Written Breakdown by Top Charge



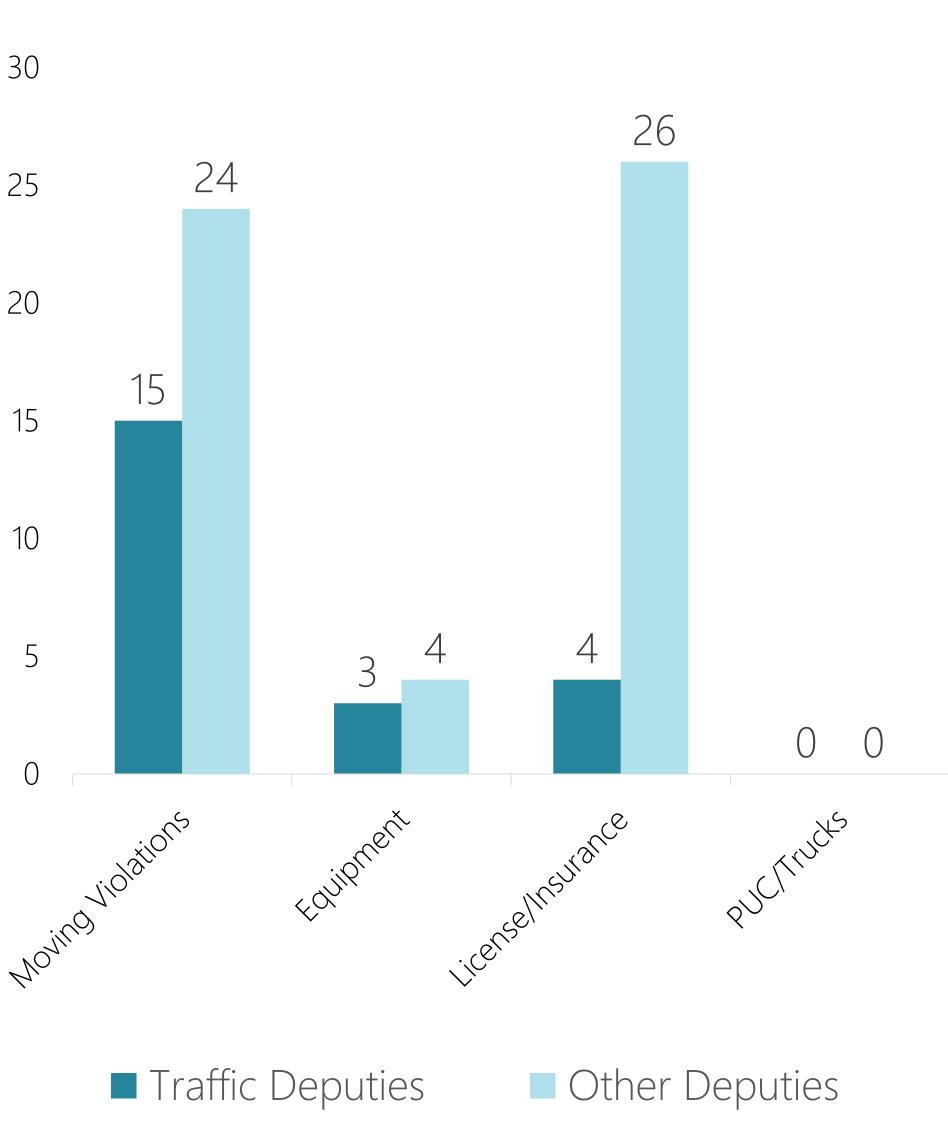
#### Traffic Stop Dispositions

In August 2020, 199 traffic stops were made within the city limits, resulting in 48 citations issued, 137 warnings given, and 9 offense/incident reports created. Of the 48 citations issued, 76 charges were included (see next slide).

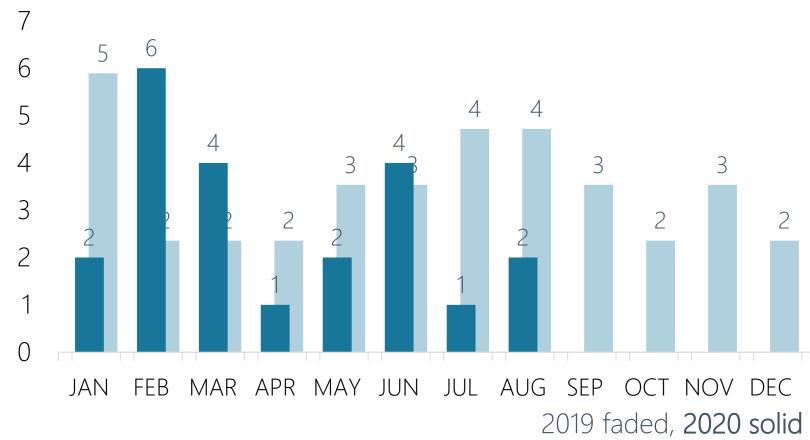


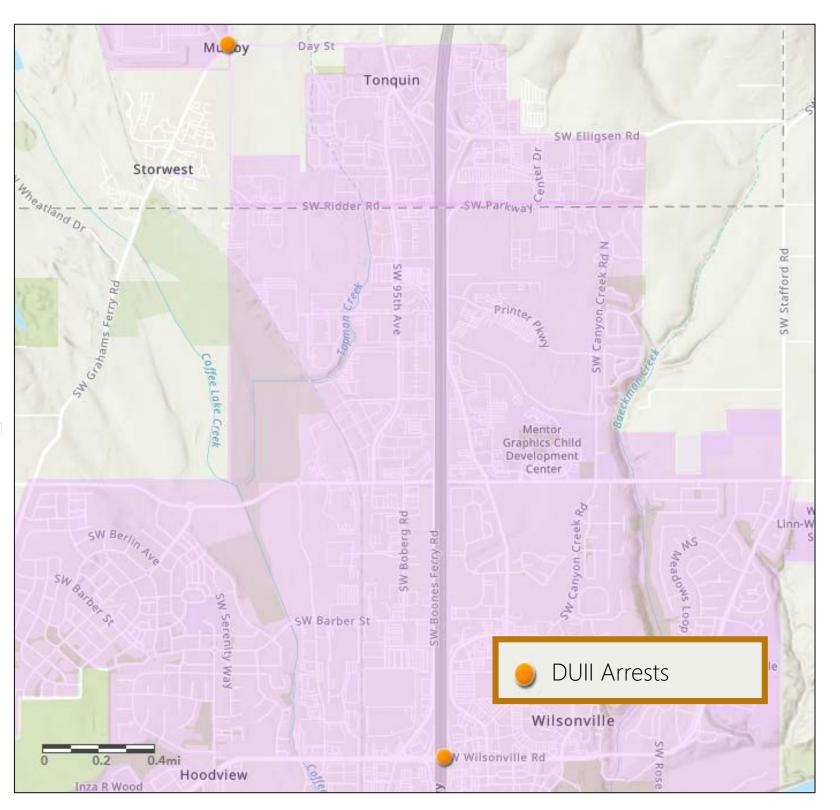
#### Citation Types Issued:

Of the 48 citations issued, 76 charges were included in the following types:



## DUII Arrests: 7





#### Map of Traffic Crash Reports

